









PROFESSIONAL VIDEO EQUIPMENT 2019 CATALOGUE



Welcome

Roland offers an array of professional video solutions for multiple applications, combining superb product quality with award-winning design. As the product of choice for video professionals on a global scale, the video range is feature-rich, innovative and built on the ground-breaking digital technology that has made Roland a market leader.

Roland first entered the world of professional video in 1998 with the V-5 Video Canvas, which delivered unprecedented quality and functionality at an accessible price. In 2018, we celebrated our twentieth anniversary in video, and today have a varied and ever-growing product portfolio.

As the world of professional video evolves, we are inspired to develop products with increasingly sophisticated features, that can deal with ever-changing hardware and software, handle those last-minute changes and still deliver a seamless result. That's why Roland's professional video products are designed through consultation with the market and – most importantly – the end user, so that every requirement is met. The result is a comprehensive portfolio of compact, integrated products that provide the flexibility and connectivity demanded by video professionals.

From portable, full-HD studio gear that can mix, edit, record and distribute audio/video, to full-HD matrix switchers that connect and switch multiple sources, Roland video equipment has the features you need to achieve professional results. In addition to these all-important features, we've enhanced the user experience by incorporating intuitive user interfaces, touchscreen displays, preview monitors and clear workflows into the product design.

Saving space, set-up time and money, our range also includes features like automatic scaling for each input, memory recall and real-time adjustment – small things that make a big difference to busy professionals. These intelligent design features are ideal for those with variable technical skillsets, enabling professional results with the minimum of training or ongoing support.

Whether you're working in corporate, broadcast, live production, visual performance or house of worship, Roland professional video gear has all the features you are looking for – and more. And if your requirement is for video switchers, streaming switchers, matrix switchers, converters or equipment for recording and playback, our products are reliable, powerful and affordable.

For further information, visit the Roland Professional Video website for video tutorials, application guides, product brochures and case studies.

4K VIDEO SWITCHER V-600UHD V-40HD V-800HD MK II V-60HD V-1HD V-1200HD **VIDEO SWITCHERS** V-02HD V-1SDI STREAMING SWITCHERS VR-1HD VR-50HD MK II VR-4HD

MATRIX SWITCHERS











VIDEO PROCESSOR



VP-42H

CONVERTERS









ACCESSORIES



RRC-3 HDMI

HT-TX01

RRC-3 SDI





HT-RX01



CB-BV1



RRC-SP SERIES

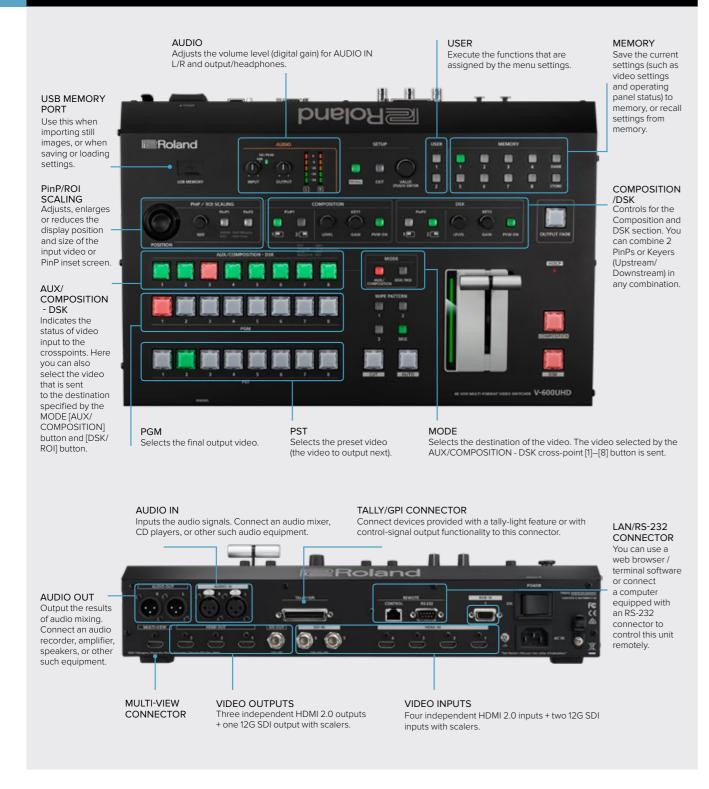


PROAV.ROLAND.COM

2 | 3

V-600UHD

4K MULTI-FORMAT VIDEO SWITCHER



Upgrade your events to 4K HDR — one input at a time

- 4K without compromise
- High Dynamic Range [HDR]
- Full 50/60Hz frame rate
- A more vivid color space
- 10-bit 4:4:4 pixel-accurate color
- Support for DCl cinema 4K resolution

- The right I/O for your show
- Capture all the action with a single 4K camera
- Get creative with composition
- Audio system integration
- The best solution for working with LED displays





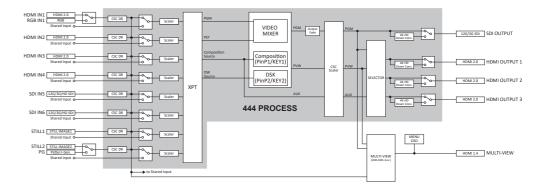




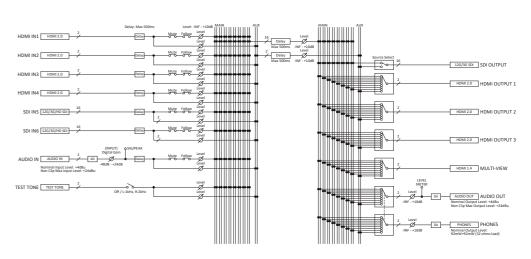


BLOCK DIAGRAM

VIDEO



AUDIO





As clients and audiences start demanding 4K at events, your current HD sources and displays shouldn't become obsolete — and the V-600UHD lets you transition to 4K workflows as demand and budgets allow. With Roland's Ultra Scaler technology, scaling is provided on every input, so you can use Full HD and 4K sources

simultaneously, and output at multiple resolutions. You can also leverage the high pixel density of 4K camera sources in Full HD workflows for problem-free, visually-impressive productions.

4K without compromise

Upgrading to 4K greatly improves the image quality in your productions, so why compromise with switchers that may deliver more pixels but omit the true capabilities of 4K?

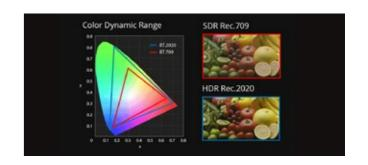
High Dynamic Range [HDR]

The V-600UHD uses High Dynamic Range [HDR] so your events look amazing. You don't just see more pixels, you see better, more dynamic-looking pixels that preserve the details in the darkest and brightest areas of an image. HDR provides well-balanced stage lighting without oversaturation for IMAG (and it's easier to achieve compared with using SDR.)

Original HDR Image V-600UHD Process Output SDR Process Output

A more vivid color space

The V-600UHD supports Rec.2020, the highest-specification Wide Color Gamut (WCG), as well as RGB and Rec.709 standards to display the widest range of visible colors. This provides an increased level of realism and improved color accuracy, especially for red and yellow color ranges.



4 | 5

Full 60hz frame rate

With full 60Hz framerate support, the V-600UHD delivers a smooth, crisp video image without the blur that's common when fast motion is displayed at 30Hz refresh rates.

10-bit 4:4:4 pixel-accurate color

Internal 10-bit Color Depth processing reduces color banding and sharpens high-detail sources from computers. This makes it easier to read small fonts and other fine details, even when drastically scaled and magnified.




Support for DCI Cinema 4K resolution

Not all 4K content has the same aspect ratio. Although 4K content is always 2160 pixels high, DCI or "Cinema 4K" is 4096 pixels wide, which is 256 pixels wider than UHD. The V-600UHD lets you switch and display content at the originally intended aspect ratio, without cropping or letterboxing.



The right I/O for your show

The V-600UHD has four HMDI 2.0 and two 12G SDI inputs, perfect for events needing several computer and video playback sources complete with IMAG camera support. Each input independently supports input and scaling of HD, Full HD, UHD 4K, and DCI 4K, as well as PC resolutions from UXGA to DCI 4K — with no converters needed. AUX destination switching makes it easy to include down-stage confidence monitors, while the configurable multi-view monitor lets you see all your sources, programs and previews — at a glance. Each output also supports downscaling to Full HD for outputting to streaming encoders or other HD-equipped destination displays.



Capture the action with a single 4K

You don't need multiple cameras for multiple shots. If your production requires a wide shot of the stage, a medium shot of the speaking panel, and close-ups of each speaker, the V-600UHD has you covered with built-in Region of Interest [ROI]. This allows you to point a single 4K camera at the stage and use the V-600UHD's input sharing and scaling functions to crop out up to eight "camera shots" that you can assign to the V-600UHD's cross points. Increase your production value without increasing your camera count, complexity or costs.



Get creative with composition

The V-600UHD supports two Picture-in-Picture windows (PnP) that offer so much more than simple fixed inset windows. You can accomplish results comparable to dedicated screen processors, with fully customizable aspect ratios, sizes and input source scaling — letting you display whatever you want, wherever you want it. Combine flexible PnP with the ultra-wide pixel count of DCI 4K to create engaging and impressive screen sets.

Audio system integration

Embedded audio from digital video signals can be tricky to incorporate into audio systems at an event or performance. Superior audio management lies at the heart of the V-600UHD, with flexible 24-bit 48kHz audio processing that lets you avoid problems before they occur. You can de-embed audio from the currently selected source and send to an external sound mixer using Audio Follows Video. Or program audio returning from the same console can also be embedded in one or all video outputs and then sent to the web, a recorder or overflow room



The best solution for working with LED displays

Professional broadcast cross-point buttons with PGM/PST LED color indicators. Rugged T-Bar, DSK quick-edit knobs for key level and gain. Two dedicated PinP and Split buttons with knobs for center framing of Split and PinP placement. Change transition type using either mix or two preset wipe buttons with dedicated transition dissolve time knob. Front panel 3-inch LCD display with quick access menu navigation to adjust switcher parameters.



LED display technology has quickly become a versatile creative tool for event designers, whether serving as the background for a stage or a huge backdrop at a music festival. The challenge is that when using IMAG cameras with a bright LED background and an SDR switcher, it's difficult to light a presenter or performer when standing in front of the LED — they just appear as a shadowy outline. But now you can easily work with low light stages and bright backgrounds; just use an HDR camera with the V-600UHD and the subject appears properly lit.

Corporate events and festivals use pixel widths that exceed the HD format's 1920 pixels. With the V-600UHD's support for DCI Cinema 4K Resolution, you can switch content to display images up to 4096 pixels wide, fulfilling the creative vision of ambitious event designers. The V-600UHD offers incredibly high-quality "dot-by-dot" output scaling that allows you to directly connect to an LED display controller at the exact pixel dimensions, without the extra expense and increased latency of a dedicated scaling processor.

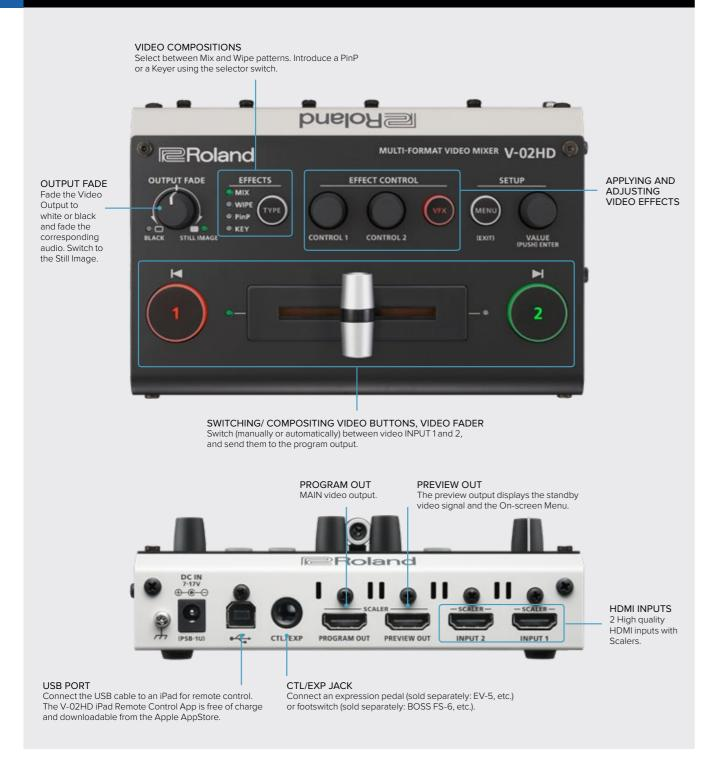
SPECIFICATIONS V-600UHD

| VIDEO | | |
|-----------------------------------|---|--|
| Video Processing | 4:4:4 (Y/Pb/Pr), 10-bit | |
| Supported Video Input Formats | Video: 1080/59.94i, 1080/50i, 1080/59.94p, 1080/50p, 2160/59.94p (UHD 4K), 2160/50p (UHD 4K), 2160/59.94p (DCI 4K), 2160/50p (DCI 4K) PC: 1600 x 1200/60 Hz (UXGA), 1920 x 1080/60 Hz (FHD), 1920 x 1200/60 Hz (WUXGA, Reduced blanking), 3840 x 2160/30 Hz (UHD 4K), 3840 x 2160/60 Hz (UHD 4K), 4096 x 2160/30 Hz (DCI 4K) (DCI 4K) Still Image: Windows Bitmap File (.bmp), Maximum 4096 x 2160 pixels, 24-bit per pixel, uncompressed | |
| Supported Video Output Formats | Video: 1080/59.94p, 1080/50p, 2160/59.94p (UHD 4K), 2160/50p (UHD 4K), 2160/59.94p (DCI 4K), 2160/50p (DCI 4K) PC: 1920 x 1080/60 Hz (FHD), 3840 x 2160/60 Hz (UHD 4K), 4096 x 2160/60 Hz (DCI 4K) MULTI-VIEW: 1080/60p * Conforms to VESA DMT, VESA CVT, CEA-861-F * Color Gamut: BT.709, BT.2020 * Dynamic Range: SDR, HDR PQ (HDR10)§HDR HLG | |
| Input Connectors | HDMI IN 14 connectors: HDMI type A (HDMI 2.0) SDI IN 56 connectors: BNC type (12G/3G/HD-SDI, Conforms to SMPTE 2082, 424M (Level-A, Level-B), 292M) RGB IN 1 connector: HD DB-15 type (Analog RGB, Select HDMI IN 1 or RGB IN 1 using menu) AUDIO IN L/R connectors: XLR-3-31 type (balanced) | |
| Output Connectors | SDI OUTPUT connector: BNC type (12G/3G-SDI, Conforms to SMPTE 2082, 424M (Level-A, Level-B)) HDMI OUT 13 connectors: HDMI type A (HDMI 2.0) MULTI-VIEW connector: HDMI type A (HDMI 1.4) AUDIO OUT L/R connectors: XLR-3-32 type (balanced) PHONES jack: Stereo miniature phone type | |
| Video Effects | Transition: Mix, Cut, Wipe (9 patterns) Composition: PinP, Key (*1), PinP + Key (*1) DSK: PinP, Key (*1), PinP + Key (*1) Others: Output Fade, Output Freeze *1 Luminance Key, Chroma Key | |

| Audio Processing | 24 bits/48 kHz |
|-------------------|--|
| Audio formats | SDI IN/OUT: Linear PCM, 24 bits/48 kHz, 16 ch (Conforms to SMPTE 299 HDMI IN/OUT: Linear PCM, 24 bits/48 kHz, 2 ch |
| Audio Effects | Matrix mixer Delay (1 ms units, max 500 ms) Test tone output |
| Input Level | AUDIO IN L/R: +4 dBu (Maximum: +24 dBu) |
| Input Impedance | AUDIO IN L/R: 15 k ohms |
| Output Level | AUDIO OUT L/R: +4 dBu (Maximum: +24 dBu) PHONES: 92 mW + 92 mW (32 ohms) |
| Output Impedance | AUDIO OUT L/R: 600 ohms PHONES: 10 ohms |
| OTHERS | |
| Other Connectors | USB MEMORY port: USB A type (for USB flash drive) RS-232 connector: DB-9 type (Male) (for Remote Control) CONTROL port: RJ45 type, 100BASE-TX (for Remote Control) TALLY/GPI port: DB-25 type (Female) (Tally: 16, GPI: 8) * XLR type: 1 GND, 2 HOT, 3 COLD |
| Power Consumption | 75 W |
| Operating Temp. | +5 to +40 degrees Celsius +41 to +104 degrees Fahrenheit |
| Dimensions | 482 (W) x 300 (D) x 109 (H) mm 19 (W) x 11-13/16 (D) x 4-5/16 (H) inches * When rack mount angles are fitted. |
| Weight | 5.3 kg 11 lbs 11 oz * Including rack mount angles. |
| Accessories | Owner's Manual Power cord Rack-mount angle x 2 |

^{*} This product is a Class A digital device under FCC part 15

V-02HD | MULTI-FORMAT VIDEO MIXER



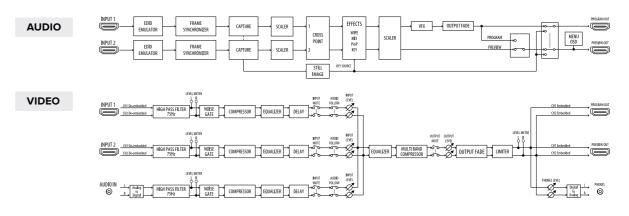
Switcher, scaler, expander with audio processing and video effects

- 2 in / 2 out multi-format video mixer
- Professional transition and composition FX including KEY and PinP
- Input / output scalers and EDID emulator
- 10-bit 4:4:4 quality processing
- 14 onboard Visual FX including Mosaic FX
- Still image store

- Advanced audio processing DSP
- Audio Embed/De-embed
- Switch between cameras via a connected footswitch (sold separately)
- Preset memory (8 types)
- Dedicated V-02HD remote control app for iPad



BLOCK DIAGRAM



Dual camera / single operator productions

The V-02HD takes the HDMI output from two cameras and seamlessly switches to a connected recorder or livestreaming encoder. The operator can then switch between cameras using the dedicated controls or even by using their feet, via a connected footswitch that lets them continue operating their camera. Audio from both cameras and external sources can be mixed together within the V-02HD and monitored through a dedicated headphone output. Finally, the resulting mix is embedded with the video switch and output over HDMI.







Simple, seamless switching

Switching sources in a small presentation can be a pain, whether it's signal loss to the main display or the computer's inability to handle unexpected input signals. The V-02HD ensures a professional cross-dissolve switchover between computers and screens, maintaining hi-res 'pixel-accurate' display resolution with deep 10-bit 4:4:4 color space. With simple two-button operation, anyone can pull off professional switching of multiple sources, even if using the V-02HD for the first time.

SPECIFICATIONS V-02HD

| VIDEO | | |
|-------------------|---|--|
| Video Processing | 4:4:4 (Y/Pb/Pr), 10-bit | |
| Input Connectors | INPUT 12: HDMI type A x 2 * HDCP Supported * Multi-format Supported | |
| Output Connectors | PROGRAM OUT: HDMI type A PREVIEW OUT: HDMI type A * HDCP Supported * Multi-format Supported | |
| Input formats | 480/59.94i, 576/50i, 480/59.94p, 576/50p, 720/59.94p, 720/50p, 1080/59.94i, 1080/50i, 1080/59.94p, 1080/50p VGA (640 × 480/60 Hz), SVGA (800 × 600/60 Hz), XGA (1024 × 768/60 Hz) WXGA (1280 × 800/60 Hz), FWXGA (1366 × 768/60 Hz) SXGA (1280 × 1024/60 Hz), SXGA+ (1400 × 1050/60 Hz) UXGA (1600 × 1200/60 Hz), WUXGA (1920 × 1200/60 Hz) * The refresh rate is the maximum value of each resolution * Conforms to CEA-861-E, VESA DMT Version 1.0 Revision 11 * 1920 × 1200/60 Hz; Reduced blanking * The video signal frame rate can be selected at the SYSTEM menu (59.94 Hz or 50 Hz) | |
| Output formats | 480/59.94p, 576/50p, 720/59.94p, 720/50p, 1080/59.94i, 1080/50i 1080/59.94p, 1080/50p SVGA (800 x 600/60 Hz), XGA (1024 x 768/60 Hz) WXGA (1280 x 800/60 Hz), FWXGA (1366 x 768/60 Hz) SXGA (1280 x 1024/60 Hz), SXGA+ (1400 x 1050/60 Hz) UXGA (1600 x 1200/60 Hz), WUXGA (1920 x 1200/60 Hz) UXGA (1600 x 1200/60 Hz) WUXGA (1920 x 1200/60 Hz) * Conforms to VESA DMT Version 1.0 Revision 11. * The output refresh rates of 800 x 6001400 x 1050 are 75 Hz wher the unit's frame rate setting is 50 Hz * 1920 x 1200/60 Hz: Reduced blanking | |
| Video Effects | Transition: CUT, MIX (DISSOLVE), WIPE (9 types) Composition: PinP (SQUARE, CIRCLE, DIAMOND), KEY (Luminance Ker Chroma Key) Visual Effects (14 types): MOZAIC, WAVE, RGB REPLACE, COLORPASS NEGATIVE, COLORIZE, POSTERIZE, SILHOUETTE, EMBOSS, FINDEDG MONOCOLOR, HUE OFFSET, SATURATION OFFSET, VALUE OFFSET Others: Flip horizontal, Flip vertical, Still Image Capture, Still Image Play back, Output fade (Audio, Video: WHITE or BLACK), Test pattern outp | |

| AUDIO | |
|----------------------------------|--|
| Audio Processing | Sampling rate: 24 bits/48 kHz |
| Audio formats | Linear PCM, 24 bits/48 kHz, 2ch |
| Input Connectors | INPUT 12: HDMI Type A x 2 AUDIO IN: Stereo miniature type |
| Output Connectors | PROGRAM OUT: HDMI type A PREVIEW OUT: HDMI type A PHONES: Stereo miniature type |
| Input Level | AUDIO IN: -10 dBu (Maximum: +8 dBu) |
| Input Impedance | AUDIO IN: 45 k ohms |
| Output Level | PHONES: 92 mW + 92 mW (32 ohms) |
| Output Impedance | PHONES: 10 ohms |
| Audio Effects | Delay, High pass filter, Compressor, Noise gate, Equalizer, Multi-ba compressor, Limiter, Test tone output |
| OTHERS | |
| Other Connectors | USB MEMORY: USB B Type (for backup from PC) CTL/EXP:1/4-inch TRS phone type |
| Other Functions | Preset Memory (8 types) Panel lock function EDID Emulator Auto Scan Auto Input Detect |
| Power Supply | AC Adaptor |
| Current Draw | 1.1 A |
| Power Consumption | 10.0 W |
| Operating Temp. | +0 to +40 degrees Celsius +32 to +104 degrees Fahrenheit |
| Dimensions | 160 (W) x 108 (D) x 51 (H) mm 6-5/16 (W) x 4-1/4 (D) x 2-1/16 (H) inches |
| Weight (excluding AC adaptor) | 0.6 kg, 1 lbs 6 oz |
| Accessories | Startup Guide, AC adaptor, Power cord, Cord hook |
| Options (sold separately) | Footswitch: BOSS FS-5U, FS-6, FS-7 Expression Pedal: EV-5, BOSS FV-500L, FV-500H |
| * 0 dBu=0.775 Vrms | |

* 0 dBu=0.775 Vrms

Compact and portable entry model of Full HD supported video switcher

- Support for video cameras, action cameras, smartphones, tablet computers and other HDMI devices
- 4 HDMI inputs
- Supports up to Full HD 1080p
- Easy-to-use interface
- Picture-in-picture and split functions

- Two EFFECTS knobs deliver genuine visual performance
- Full 12-channel audio mixer Included
- Easy to operate with hardware controls
- Two HDMI outputs
- Remote control via USB or MIDI connection








SPECIFICATIONS V-1HD

| Processing | 4:2:2 (Y/Pb/Pr), 8-bit |
|----------------------|---|
| Input Connectors | HDMI INPUT 1–4: Type A (19 pins) x 4 * HDCP Supported |
| Output Connectors | HDMI OUTPUT: Type A (19 pins) * HDCP Supported HDMI PREVIEW: Type A (19 pins) * HDCP Supported |
| Input formats | HDMI: 720/59.94p, 720/50p (FORMAT switch=720p) 1080/59.94i, 1080/50i, 1080/59.94p, 1080/50p (FORMAT switch=1080) or 1080p) * The input interlaced video signal is converted to progressive video signal by internal processing. * The video signal frame rate is selected by SETUP parameters (59.94 or 50) |
| OUTPUT formats | HDMI: 720/59.94p, 720/50p (FORMAT switch=720p) 1080/59.94i, 1080/50i (FORMAT switch=1080i) 1080/59.94p, 1080/50p (FORMAT switch=1080p) *The video signal frame rate is selected in SETUP parameters (59.94 or 50) |
| Effects | Transition: CUT, MIX (DISSOLVE/FAM/NAM/MOSAIC), WIPE (30 types), TRANSFORMER (11 types) Filter and Compositing: NEGATIVE, EMBOSS, COLORIZE, COLORPASS, POSTERIZE, SILHOUETTE, MONOCOLOR, FINDEDGE, FLIP, WH-LUMIKEY@, BK-LUMIKEY@, GR-C-HROMAKEY@, BL-CHROMAKEY@, Pinp (1/4)@, PinP (1/2)@, SPLIT (H-STRETCH)@, SPLIT (H-CENTER)@, SPLIT (V-STRETCH)@, SPLIT(V-CENTER)@ *@ marked Effects are effected common to A-BUS and B-BUS |

| AUDIO | |
|----------------------|--|
| Audio Processing | Sampling rate: 24 bits/48 kHz |
| Input Connectors | Digital: SDI INPUT 1-3 (BNC) x 3 SMPTE 299M HDMI INPUT 34 (HDMI Type A 19 pins) x 2 Analog: AUDIO IN (RCA phono type) MIC (Stereo mini type, plug-in power supported) |
| Output Connectors | Digital: HDMI OUTPUT (HDMI Type A 19 pins) HDMI PREVIEW (HDMI Type A 19 pins) Analog: AUDIO OUT (RCA pin type) PHONES (Stereo mini type) |
| nput Level | AUDIO IN: -10 dBu (Maximum: +8 dBu) MIC: -4113 dBu (Maximum: -1 dBu) |
| Input Impedance | AUDIO IN: 15 k ohms, MIC: 10 k ohms |
| Output Level | AUDIO OUT: -10 dBu (Maximum: +8 dBu) PHONES: 72 mW + 72 mW (32 ohms) |
| Output Impedance | AUDIO OUT: 1 k ohms, PHONES: 10 ohms |
| Effects | EQ, Delay, Compressor, HPF, Gate, Reverb, Mastering effect |
| OTHER JACKS | |
| JSB | B Type (for remote control from PC) |
| MIDI | IN, OUT/THRU |
| OTHERS | |
| Other Functions | MEMORY (8 types), FREEZE (input video captured), BPM SYNC (auto transition synchronized to tempo), OUTPUT FADE (WHITE/BLACK) |
| Power Supply | AC Adaptor |
| Current Draw | 1.5 A |
| Power Consumption | 18 W |
| Operating Temp. | +0 to +40 degrees Celsius, +32 to +104 degrees Fahrenheit |
| Dimensions | 313 (W) x 102 (D) x 59 (H) mm, 12-1/3 (W) x 4 (D) x 2-1/3 (H) inches |
| Weight | 1.2 kg (excluding AC adaptor), 2 lbs 10-2/5 oz |
| Accessories | Owner's Manual, AC Adaptor, Power Cord, Cord Hook |
| | (OdBu=0,775Vrms) |

3G-SDI VIDEO SWITCHER



Professional SDI video switching that you can take anywhere

- Support for SDI and HDMI cameras, smartphones, tablet computers and PCs etc.
- Easy to operate with hardware controls
- Compact size
- Supports up to Full HD 1080p
- 3 x 3G-SDI and 2 x HDMI*1 inputs
- 2 x 3G-SDI and 1 x HDMI*1 output
- Input 4's scaler now supports a wider range of video and VESA resolutions*1*2
- HDCP compliant
 - Quad input multi-viewer with source labelling and audio metering
- Composition effects including DSK (Downstream Keyer), picture-in-picture etc.
- Capturing a still image from Input Video on channel 4^{*3} [Ver.1.5]
- Full 14-channel audio mixer included
- Software control using V-1SDI RCS application for Mac and PC and remote control via RS-232 connection
- Send a still image to the V-1SDI by V-1SDI RCS*3 [Ver.1.5]





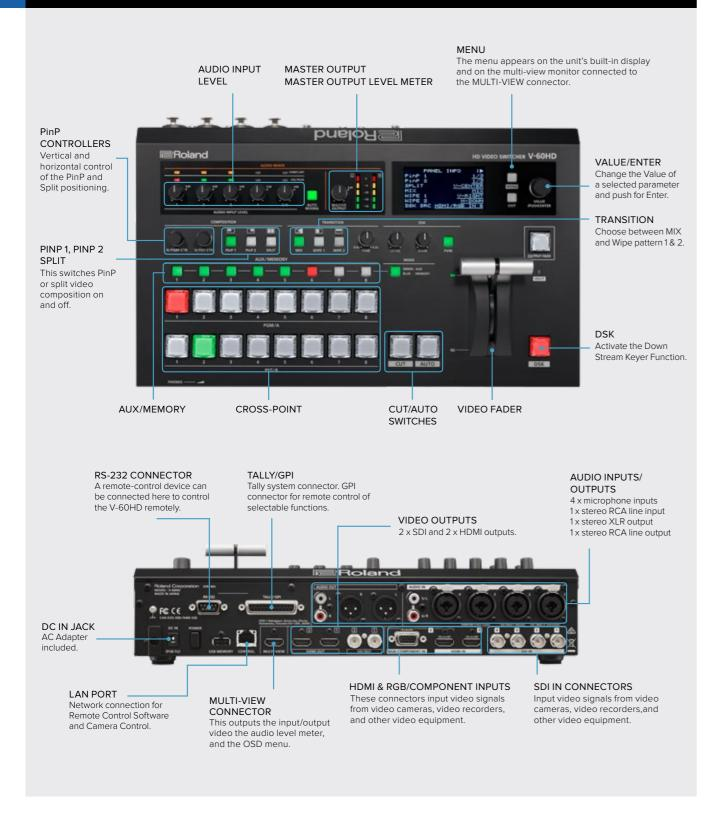


*1 HDCP Compliant - *2 Built-in EDID Emulator - *3 The Still-image data is deleted once the power is turned off

SPECIFICATIONS V-1SDI

| VIDEO | |
|----------------------|---|
| Processing | 4:2:2 (Y/Pb/Pr), 8-bit |
| Input Connectors | SDI INPUT 13: BNC x 3 * Conforms to SMPTE 424M (SMPTE 425M-AB), 292M HDMI INPUT 34: Type A (19 pins) x 2 * HDCP Supported * INPUT 3: SDI or HDMI selected |
| Output Connectors | SDI OUT PGM: BNC x 1, SDI OUT PVW: BNC x 1 * Conforms to SMPTE 424M (SMPTE 425M-AB), 292M, HDMI OUT MULTI-VIEW: Type A (19 pins) x 1 * HDCP Supported |
| Input formats | SDI INPUT 1-3 Conforms to SMPTE 296M, SMPTE 274M HDMI INPUT 3 720/59.94p, 720/50p SMPTE 296M(FORMAT switch 720p) 1080/59.94j, 1080/50j, 1080/59.94p, 1080/50p SMPTE 274M (FORMAT switch = 1080i or 1080p) * The input interlaced video signal is converted to progressive video signal by internal processing * The video signal frame rate can be selected at the SETUP menu (59.94 or 50). HDMI INPUT 4 480/59.94j, 156/50j, 480/59.94p, 576/50p, 720/59.94p, 720/50p, 1080/59.94i, 1080/50j, 1080/59.94p, 1080/50p VGA (640 x 480/60 Hz), SVGA (800 x 600/60 Hz), XGA (1024 x 768/60 Hz) WXGA (1280 x 768/60 Hz), SXGA (1280 x 1024/60 Hz) FWXGA (1366 x 768/60 Hz), SXGA+ (1400 x 1050/60 Hz) UXGA (1600 x 1200/60 Hz), WUXGA (1920 x 1200/60 Hz) * The refresh rate is the maximum value of each resolution Conforms to VESA DMT Version 1.0 Revision 11 * 1920 x 1200/60 Hz. Reduced blanking * The input interlaced video signal is converted to progressive video signal by internal processing * The video signal frame rate can be selected at the SETUP menu (59.94 or 50) |
| OUTPUT formats | SDI OUT(PGM/PVW) Conforms to SMPTE 296M, 274M HDMI OUT MULTI-VIEW 720/59,94p, 720/50p SMPTE 296M(FORMAT switch = 720p) 1080/59,94i, 1080/50i SMPTE 274M(FORMAT switch = 1080p) 1080/59,94p, 1080/50p SMPTE 274M(FORMAT switch = 1080p) *The video signal frame rate can be selected at the SETUP menu (59,94 or 50) |
| Video Effects | Transition: CUT, MIX (DISSOLVE/FAM/NAM/MOSAIC), WIPE (30 types) Composition: PinP, SPLIT, QUAD, DSK (Luminance Key, Chroma Key) |

| AUDIO | |
|--------------------------|--|
| Audio Processing | Sampling rate: 24 bits/48 kHz |
| Audio formats | SDI: Linear PCM, 24 bits/48 kHz, 2ch Conforms to SMPTE 299M HDMI: Linear PCM, 24 bits/48 kHz, 2ch |
| Input Connectors | Digital: SDI INPUT 13 (BNC) x 3 SMPTE 299M HDMI INPUT 34 (HDMI Type A 19 pins) x 2 Analog: AUDIO IN (RCA phono type) MIC (Stereo mini type, plug-in power supported) |
| Output Connectors | Digital: SDI OUT PGM: BNC x 1 SMPTE 299M SDI OUT PVW: BNC x 1 SMPTE 299M HDMI OUT MULTI-VIEW: Type A (19 pins) x 1 Analog: AUDIO OUT (RCA phono type) PHONES (Stereo mini type) |
| Input Level | AUDIO IN: -10 dBu (Maximum: +8 dBu) MIC: -4113 dBu (Maximum: -1 dBu) |
| Input Impedance | AUDIO IN: 15 k ohms, MIC: 10 k ohms |
| Output Level | AUDIO OUT: -10 dBu (Maximum: +8 dBu) PHONES: 92 mW + 92 mW (32 ohms) |
| Output Impedance | AUDIO OUT: 1 k ohm, PHONES: 10 ohms |
| Audio Effects | EQ, Delay, Compressor, HPF, Gate, Reverb, Mastering effect |
| OTHERS | |
| Other Connectors | USB: B Type (for remote control from PC), RS-232: DB-9 type |
| Other Functions | MEMORY (8 types), FREEZE (input video captured), OUTPUT FADE (Audio, Video: WHITE or BLACK) |
| Power Supply | AC Adaptor |
| Current Draw | 2.1A |
| Power Consumption | 25 W |
| Operating Temp. | +0 to +40 degrees Celsius, +32 to +104 degrees Fahrenheit |
| Dimensions | 313 (W) x 108 (D) x 59 (H) mm, 12-1/3 (W) x 4-1/4 (D) x 2-1/3 (H) inches |
| Weight (excl. AC adapt.) | 1.2 kg, 2 lbs 10-2/5 oz |
| Accessories | Owner's manual, AC adaptor, Power cord, Cord hook |



Plug-and-play production switcher with audio for live events and streaming

- 4 SDI inputs (with de-interlacer)
- 2 HDMI inputs (scaled)
- 1 RGB shared with HDMI input 6 (scaled)
- 2 SDI outputs Assignable to PGM, PVW, AUX
- 2 HDMI outputs Assignable to PGM, PVW, AUX
- 1 Multiview output Program, preview, plus 8 video sources with audio meters
- LAN Remote control and Smart Tally
- RS-232 Remote control
- USB Port Still Image Upload, Saving Program Files



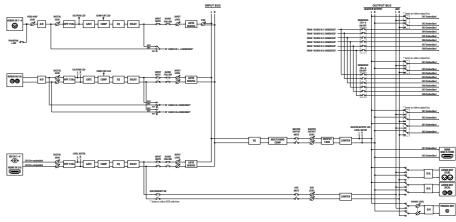




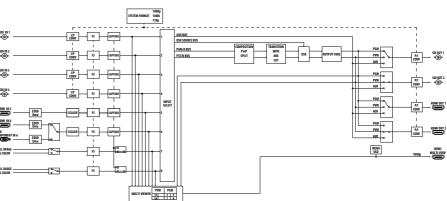


BLOCK DIAGRAM

AUDIO



VIDEO





Live production

Corporate event production is the fastest growing live event space with companies hosting town halls, meetings, trainings, new product announcements, both in person and streaming.



Education

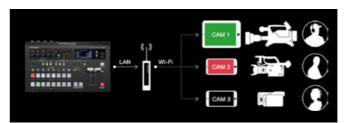
Video communication helps improve the effectiveness of education when used for streaming lectures, assemblies, distance learning, sports, live performances or theater productions.



Church/theater

The V-60HD is ideal for multiscreen environments usually found in churches, conference centers, hotels, and trade show facilities where different content needs to be switched to independent screens.

Smart Tally



Roland's unique and proprietary wireless tally system uses a wireless LAN router connected to the V-60HD to send tally information to iOS or Android devices on the network.

Remote control

Extending the V-60HD's audio mixer with outboard USB control surfaces is an economical alternative to using a dedicated full-size audio mixer. USB MIDI control devices are instantly recognizable by Mac and Windows PCs including the V-60HD Remote Control Software. For a gaming-like experience, pick up a USB gamepad and command a team of PTZ cameras. Instincts will guide the way as cameras Pan, Tilt and Zoom effortlessly on the action.

VIDEO

Cut, Mix with cross dissolve and NAM, FAM transitions. Use up to 30 different wipe patterns. Time based corrected and frame synched provides seamless transitions between 6 video sources and 2 still images instead of buses. Auto-Scan (Ver.2.0) enables to switch automatically to reduce operator work.

Professional user interface

Professional broadcast cross point buttons with PGM/PST LED color indicators. Rugged T-Bar, DSK guick edit knobs for key level and gain. Two dedicated PinP and Split buttons with knobs for center framing of Split and PinP placement. Change transition type using either mix or two preset wipe buttons with dedicated transition dissolve time knob. Front panel 3-inch LCD display with quick access menu navigation to adjust switcher parameters.



Video composition

The V-60HD includes a DSK (downstream keyer), Picture-in-Picture (PinP), Split composition effects ideal for creating news style broadcasts and corporate presentations. PinP window shapes include rectangle, circle, heart and diamond patterns to add a special touch to special events. Cropping of PinP and adjusting of SPLIT center portion (Ver.2.0) are suitable for composition of vertically long screen of smart phone.

AUX bus

Live streams, HD recording, and confidence monitors often have different visual needs from the main program output. Switch any of the connected input sources to any of the four SDI or HDMI outputs without affecting the main PGM destination. AUX Linked PGM enables AUX output to synchronize with the Program (PGM) output.



Multi-view output

V-60HD can preview all six video inputs and two still images, PGM and PVW to a single preview monitor via the Multi-view output. In addition, you can display the menu on the Multiview display, so you make setting changes without changing your focus from the preview display. From Ver.2.0, exchanging PGM and PVW window and editing label name of IN1 to 6 are possible.



AUDIO

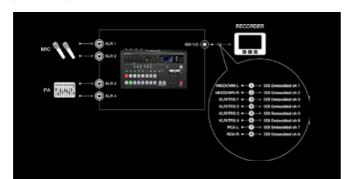
Audio mixer with preamp and dynamics Discrete multi-channel audio embedding

The V-60HDs' preamp and dynamics effects include a highpass filter, gate, compressor, a 3-band EQ and delay. Anyone without audio knowledge can run sound thanks to the built-in effect's library packed with presets for common production scenarios including interviews, ambient sound recording and elimination of "pops" & wind noise.

Auto mixing

The included Auto-Mixing function ensures the correct mix for multiple panel participants at conferences by automatically adjusting levels across multiple audio sources. A priority weighting assignment that is channel specific can be set giving the moderator or priority audio channel a higher volume level while using the Auto-Mixing function allowing the operator to focus on video switching and production.

Assign up to eight analog audio inputs a separate audio embed channel on SDI 1 and 2 outputs, for a separate mix pre-effect (dry) or post-effect (wet) for correcting audio problems post live event.



V-60HD SYSTEM PROGRAM VER.2.5

The Ver.2.5 update supports JVC, Panasonic PTZ and Canon camcorder control, adds audio effect preset, PNG still image format, an improved user interface and more.













SDI Camera

HDMI Camera

PC / Mac

Smartphone / Tablet

Blu-ray Disc Player

SPECIFICATIONS V-60HD

| 4:2:2 (Y/Pb/Pr), 8-bit SDI IN 14: BNC type x 4 * Conforms to SMPTE 424M (SMPTE 425M-AB), 292M HDMI IN 5-6: HDMI type A x 2 * HDCP Supported * Multi-format Supported RGB/COMPONENT IN 6: HD DB-15 type x 1 * INPUT 6: HDMI or RGB/COMPONENT selected * Multi-format Support SDI OUT 12: BNC type x 2 * Conforms to SMPTE 424M (SMPTE 425M-AB), 292M HDMI OUT 12: HDMI type A x 2 HDMI MULTI-VIEW: HDMI type A x 1 * HDCP Supported SDI IN 14: Conforms to SMPTE 296M, SMPTE 274M 720/59.94p, 720/50p SMPTE 296M(FORMAT switch = 720p) 1080/59.94i, 1080/50i, 1080/59.94p, 1080/50p SMPTE 274M(FORMAT switch = 1080i or 1080p) * The input interlaced video signal is converted to progressive video sig |
|--|
| * Conforms to SMPTE 424M (SMPTE 425M-AB), 292M HDMI IN 56: HDMI type A x 2 *HDCP Supported * Multi-format Supported RGB/COMPONENT IN 6: HD DB-15 type x 1 *INPUT 6: HDMI or RGB/COMPONENT selected * Multi-format Support SDI OUT 12: BNC type x 2 * Conforms to SMPTE 424M (SMPTE 425M-AB), 292M HDMI OUT 12: HDMI type A x 2 HDMI MULTI-VIEW: HDMI type A x 1 *HDCP Supported SDI IN 14: Conforms to SMPTE 296M, SMPTE 274M 720/59.94p, 720/50p SMPTE 296M(FORMAT switch = 720p) 1080/59.94i, 1080/50i, 1080/59.94p, 1080/50p SMPTE 274M(FORMAT switch = 1080i or 1080p) * The input interlaced video signal is converted to progressive video sig |
| * HDCP Supported * Multi-format Supported RGB/COMPONENT IN 6: HD DB-15 type x 1 *INPUT 6: HDMI or RGB/COMPONENT selected * Multi-format Support SDI OUT 12: BNC type x 2 * Conforms to SMPTE 424M (SMPTE 425M-AB), 292M HDMI OUT 12: HDMI type A x 2 HDMI MULTI-VIEW: HDMI type A x 1 * HDCP Supported SDI IN 14: Conforms to SMPTE 296M, SMPTE 274M 720/59.94p, 720/50p SMPTE 296M(FORMAT switch = 720p) 1080/59.94i, 1080/50i, 1080/59.94p, 1080/50p SMPTE 274M(FORMAT switch = 1080i or 1080p) * The input interlaced video signal is converted to progressive video sig |
| *INPUT 6: HDMI or RGB/COMPONENT selected * Multi-format Support SDI OUT 12: BNC type x 2 *Conforms to SMPTE 424M (SMPTE 425M-AB), 292M HDMI OUT 12: HDMI type A x 2 HDMI MULTI-VIEW: HDMI type A x 1 *HDCP Supported SDI IN 14: Conforms to SMPTE 296M, SMPTE 274M 720/59.94p, 720/50p SMPTE 296M(FORMAT switch = 720p) 1080/59.94i, 1080/50i, 1080/59.94p, 1080/50p SMPTE 274M(FORMAT switch = 1080i or 1080p) *The input interfaced video signal is converted to progressive video sig |
| * Conforms to SMPTE 424M (SMPTE 425M-AB), 292M HDMI OUT 1-2: HDMI type A x 2 HDMI MULTI-VIEW: HDMI type A x 1 *HDCP Supported SDIIN 1-4: Conforms to SMPTE 296M, SMPTE 274M 720/59.94p, 720/50p SMPTE 296M(FORMAT switch = 720p) 1080/59.94i, 1080/50i, 1080/59.94p, 1080/50p SMPTE 274M(FORMAT switch = 1080i or 1080p) * The input interlaced video signal is converted to progressive video sig |
| HDMI MULTI-VIEW: HDMI type A x 1 *HDCP Supported SDI IN 14: Conforms to SMPTE 296M, SMPTE 274M 720/59.94p, 720/50p SMPTE 296M(FORMAT switch = 720p) 1080/59.94l, 1080/50i, 1080/59.94p, 1080/50p SMPTE 274M(FORMAT switch = 1080i or 1080p) *The input interfaced video signal is converted to progressive video sig |
| 720/59.94p, 720/50p SMPTE 296M(FORMAT switch = 720p) 1080/59.94i, 1080/50i, 1080/59.94p, 1080/50p SMPTE 274M(FORMAT switch = 1080i or 1080p) *The input interlaced video signal is converted to progressive video sig |
| by internal processing. * The video signal frame rate can be selected at SYSTEM menu (59.94 or 50) |
| HDMI IN 5: HDMI/RGB/COMPONENT IN 6: 480/59.94i, 576/50i, 480/59.94p, 576/50p, 720/59.94p, 720/50p, 1080/59.94i, 1080/50i 1080/59.94p, 1080/50p, VAG (640 × 480/60 Hz), SVG4 (800 × 600/60 XGA (1024 × 768/60 Hz) WXGA (1280 × 768/60 Hz), SXGA (1280 × 1024/Hz), FWXGA (1366 × 768/60 Hz), SXGA+ (1400 × 1050/60 Hz) UXGA (1600 × 1200/60 Hz), WUXGA (1920 × 1200/60 Hz) *The refresh rate is the maximum value of each resolution *Conforms to CEA-861-E,VESA DMT Version 1.0 Revision 11 *1920 × 1200/60 Hz: Reduced blanking *The input interfaced video signal is converted to progressive video signal input interfaced video signal is converted to the SYSTEM menu (59.94 or |
| Windows / Mac OS bitmap (.bmp), PNG (It cannot support alpha) * Maximum 1920 x 1080 pixels, 24-bit color, uncompressed * It can be stored up to 2 files in the internal memory |
| SDI OUT 12: Conforms to SMPTE 296M, 274M HDMI OUT 12: 720/59.94p, 720/50p (SYSTEM FORMAT = 720p) 1080/59.94j, 1080/50 [SYSTEM FORMAT = 1080i) 1080/59.94p, 1080/50p (SYSTEM FORMAT = 1080p) * The video signal frame rate can be selected at the SYSYTEM menu (59.94 or 50) |
| |

(0dBu=0,775Vrms)

| AUDIO | |
|--------------------------|---|
| Audio Processing | Sampling rate: 24 bits/48 kHz |
| Audio formats | SDI IN: Linear PCM, 24 bits/48 kHz, 2ch (Conforms to SMPTE 299M SDI OUT: Linear PCM, 24 bits/48 kHz, 8ch (Conforms to SMPTE 299HDMI IN/OUT: Linear PCM, 24 bits/48 kHz, 2ch |
| Input | Digital: SDI IN 14: BNC tyep x 4, HDMI IN 56 (HDMI Type A 19 pir |
| Connectors | Analog: AUDIO IN 14: Combo type (XLR, 1/4-inch TRS phone), phantom power AUDIO IN 56: RCA phono type |
| Phantom Power | DC 48 V (unloaded maximum), 10 mA (maximum load) * Current value per channel |
| Output | Digital: SDI OUT 12: BNC type x 2 HDMI OUT 12: HDMI type A \times 2, HDMI MULTI-VIEW: HDMI type A \times 2, HDMI MULTI-VIEW: HDMI type A \times 3. |
| Connectors | Analog: AUDIO OUT: XLR type AUDIO OUT: RCA phono type PHONES: Stereo 1/4-inch phone type |
| Input Level | AUDIO IN 14: -60+4 dBu (Maximum: +22 dBu) AUDIO IN 56: -10 dBu (Maximum: +8 dBu) |
| Input Impedance | AUDIO IN 14: 10 k ohms (HEAD AMP GAIN 023 dB), 5 k ohms (HEAD AMP GAIN 24+64 dBu) AUDIO IN 56: 15 k ohms |
| Output Level | AUDIO OUT (XLR): +4 dBu (Maximum: +22 dBu) AUDIO OUT (RCA): -10 dBu (Maximum: +8 dBu) PHONES: 92 mW + 92 mW (32 ohms) |
| Output Impedance | AUDIO OUT (XLR): 600 ohms AUDIO OUT (RCA): 1 k ohm PHONES: 10 ohms |
| Audio Effects | Auto Mixing, EQ, Delay, Compressor, HPF, Gate, Multi-Band Compress Limiter |
| OTHERS | |
| | USB: USB A type (for USB memory) |
| Other Connectors | TALLY/GPI: DB-25 type (Female)(Tally: 12, GPI: 8) RS-232: DB-9 type (Male) *for Remote Control LAN: RJ45 100BASE-TX *for Remote Control |
| Other Functions | MEMORY (8 types), Panel lock function, EDID Emulator, EDID Emula |
| Display | Graphic LCD: 128 x 64 dots |
| Power Supply | AC Adaptor |
| Current Draw | 3.1 A |
| Power Consumption | 37.0 W |
| Operating Temp. | +0 to +40 degrees Celsius, +32 to +104 degrees Fahrenheit |
| Dimensions | 356 (W) x 221 (D) x 96 (H) mm, 14-1/16 (W) x 8-3/4 (D) x 3-13/16 (H) ind |
| Weight (excl. AC adapt.) | 3.0 kg, 6 lbs 10 oz |

analog RGB, and component sources.

The scalers let you make settings independently for every

different resolutions and adjust to any sizing and resolution

including odd-sized LED walls. You can freely scale digital,

input source. With these, you can take input sources of

SCALING

USB PORT

from a USB

AUX BUS

to output a

completely

New selector

switch on AUX bus. It is possible

different image

from the main

bus switching

image. You car

send the image after the position

adjustment by the scaler from the switch on the

change.

front panel in a cut

Store up to 16 still

images imported

memory device.

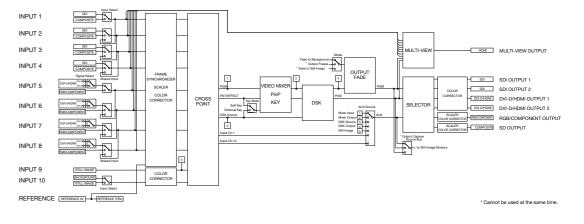
You can save eight sets of panel settings in

call them up instantly when they're needed.

Pre-saving complex settings in this way lets you

each of eight banks, for a total of 64 sets.

MEMORY



10-bit 4:4:4 internal processing

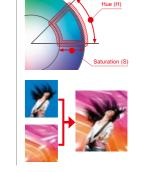
BLOCK DIAGRAM

The V-800HD MK II uses 10-bit 4:4:4 internal signal processing. This lets you achieve compositing and output with no reduction in high-detail RGB signals driven from a computer. The result is a sharp, unblurred display of video and text, even on large screens and LED displays. The V-800HD MK II delivers high image quality for all uses, from live broadcasts to event displays.

Crisp output per pixel

Newly developed key-compositing engine

is included. Chroma Key lets you adjust phase range, amount of chroma, and other parameters based on HSV color space that is closely related to human chromatic saturation. This allows you to achieve high quality and tight chroma key compositing even when using 1080p video sources. What's more, the V-800HD MK II can accept an External Key. This attractively composites colorful CG titles and gradation/transparency clips, enabling you to achieve visual effects that are even more impressive.





Along with the upgraded internal signal processing, a newly developed keyer

RGB/COMPONENT OUTPUT Accommodate

projectors and other video devices that accept only analog input. Built-in scaler let you specify resolutions that differ from the main output resolution.

SD OUTPUT

This provides a constant downscaled composite signal regardless of the main output resolution

MUI TIVIEWER OUTPUT

You can assign video sources to cross-points in any order

connectors on the rear panel. This lets you reorder and

you like instead of having to use the numerical order of the

shift video feeds when sudden changes in camera lines or

differences in format create blanks between cross-points.

DVI-I/HDMI INPUT

A slider switch selects either DVI-D or DVI-A.

Support for HDMI is also possible through use of a

simple HDMI/DVI adapter, Supports HDCP input

Monitor your active input sources along with Program and Preview.

The V-800HD MK II is equipped Two SDI outputs are provided

and is HDCP-compatible

DVI-D/HDMI OUTPUT SDI QUTPUT

with two DVI-D/HDMI outputs for supporting 3G, HD, and SD signals. connecting displays/projectors *3G-SDI Level A/Level B compatible.

PinP/KEY/DSK

newly designed

Picture-in-Picture (PinP), Luminance

Key, and DSK for

4:4:4/10-bit input,

you can also use

an External Key.

* DSK cannot be used

RGB/COMPONENT

Using a conversion

cable lets you input analog component

signals in addition

to VGA type output

SDI INPUT

HD and SD

Supports three

formats of digital

video signals: 3G,

INPLIT

during External Key

TRANSITION

either seconds or frames

analog composite inputs.

COMPOSITE INPUT

The simple design makes selecting a

The V-800HD MK II lets you use four

transition pattern as easy as pressing an

icon-marked button. You can also set the

length of transition times precisely, using

Key, Chroma

Updated version of the industry-standard multi-format video switcher

- Up to 16 inputs, 8 cross points (4 SDI/Composite + 4 DVI-I/HDMI)
- 6 simultaneous output (2 SDI + 2 DVI + RGB + Composite)
- Dedicated multi-view monitor output
- 10-bit 4:4:4 high quality processing


- Frame Sync & Scaler on all inputs and outputs
- 3G, HD, SD 3-mode SDI (3G-SDI Level A/B compatible)
- HDCP compatible
- Two active still images from sixteen still image stores
- AUX bus switch

4 · 4 · 4 (Y/Ph/Pr RGR) 10-bit 480/59.94i, 576/50i, 480/59.94p, 576/50p, 720/59.94p, 720/50p, 1080/59.94i, 1080/50i, 1080/59.94p, 1080/50p *SDI and Composite input can input the same frame rate as a setup menu setting. 640×480/60Hz (*1), 800×600/60Hz (*1) (*3), 1024×768/60Hz (*1), 1280×768/60Hz (*1), 1280×1024/60Hz (*1), 1366×768/60Hz (*1), 1400×1050/60Hz (*1), 1600×1200/60Hz, 1920×1080/60Hz. 1920×1200/60Hz (*2), *Conforms to VESA DMT Version 1.0 Revision 10 Formats *1 Output refresh rate is 75 Hz when frame rate is set to 50 Hz *3 When Reference is set to External, the resolution of 800 x 600 and refresh rate of 60 Hz are no longer compliant with the VESA standard. This means that display on some devices may not be possible in this situation Windows Bitmap File (.bmp) *Maximum 1900 x 1200 pixels, 24-bit per pixel, uncompressed INPUT/OUTPUT LEVEL AND IMPEDANCE 1.0Vp-p 75Ω Analog HD/RGB 0.7Vp-p 75O (H. V:5 VTTL) INPUT CONNECTORS 3G/HD/SD-SDI BNC type×4 *Conforms to SMPTE 424M (Level-A, Level-B), 292M, 259M-C DVI-I type×4 *Select DVI-A or DVI-D/HDMI using switch per channe Component (Mini D-sub 15-pin type) x 4 *Combined use with Analog RGB SD Composite (BNC type) x 4 *Select Composite or SDI using menu per Mini D-sub 15-pin type x 4 *Combined use with Analog Video (HD) *Select DVI-D/HDMI or Analog RGB using menu per channel

SPECIFICATIONS V-800HD MK II

VIDEO PROCESSING

| | | NECTORS |
|--------------------|---------|---|
| 3G/HD/SD | -SDI | BNC type x 2 *Conforms to SMPTE 424M (Level-A, Level-B), 292M, 259 |
| DVI-I/HDM | II | DVI-I type x 2, HDMI x 1 (for multi-view monitor) |
| Analog | HD | Component (Mini D-sub 15-pin type) x 1 *Combined use with Analog |
| Video | SD | Composite (BNC type) x 1 *Combined use with Analog Video (HD) *Does not synchronize with Reference Input. |
| Analog RG | В | Mini d-sub 15-pin type x 1 *Combined use with Analog Video (HD) |
| OTHER | CONNE | ECTORS |
| Tally | | Mini D-sub 15-pin type x 2 *Input (max): 12 V, 200 mA Open collector T |
| Reference | ••••••• | BNC type (IN, THRU) *Black Burst (Sync to frames), Bi-Level, Tri-Level |
| MIDI | | 5 pin DIN type (IN, OUT/THRU) |
| RS-232 | | D-sub 9 pin type x 1 |
| USB port (host) | | A type x 1 (for USB memory) |
| EFFEC [*] | ГЅ | |
| Transition | | Mix, Cut, Wipe (9 patterns) |
| Compositi | on | PinP, DSK, Chrominance Key, Luminance Key, External Key |
| Others | | Output Fade, Output Freeze |
| OTHER | S | |
| Power Sup | ply | AC 115 V, AC 117 V, AC 220 V, AC 230 V, AC 240 V (50/60 Hz) |
| Power Consumption | | 75W |
| Dimensions | | 482 (W) \times 275 (D) \times 116 (H) mm 19 (W) \times 10-7/8 (D) \times 4-5/8 (H) inches * When rack mount angles are fitted |
| Weight | | 5.5kg |
| Operating | Temp. | +0 to +40 degrees Celsius, +32 to +104 degrees Fahrenheit |
| Accessories | | Owner's Manual, Power cord, Rack-mount angle x 2 |



Hybrid engine 2 M/E switcher and processor for broadcast and live events

- 10 SDI and 4 HDMI inputs, and 6 SDI and 2 HDMI outputs
- 4:2:2/4:4:4 hybrid engine
- The 4:2:2 process functions as a 2 M/E switcher that is able to switch 2 M/E, 1.5 M/E, and 1 M/E
- The 4:4:4 process functions as a multi-format processor that supports live presentation, split-screen, and matrix output
- Up to 92 inputs/outputs 16-channel audio mixer
- Control of up to 7 remote cameras
- Optional control surface V-1200HDR with a T-fader and dual displays
- All switcher functions can be operated from a computer using remote control software, V-1200HD RCS (for Windows and Mac OSX, free download)
- Input/output expandable via expansion slots

Hybrid Engine





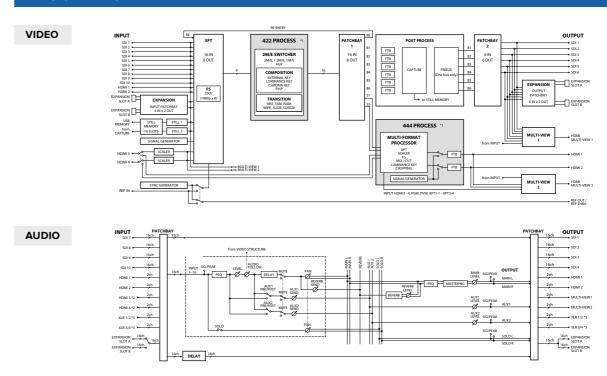








BLOCK DIAGRAM



V-1200HDR

DEDICATED CONTROL SURFACE FOR THE V-1200HD



EXPANSION CARDS



REAC Expansion Interface

XI-REAC

- REAC audio interface
- Connect 16 input channels and 16 output



SDI Expansion Interface

XI-SDI

- Equipped with two input and two output SDI connectors
- Two built-in scalers
- Connect to 4:2:2 engine



DVI Expansion Interface

XI-DVI

- Equipped with two DVI-I connectors for switchable bidirectional input/output, with support for analog RGB, composite, DVI-D, and HDMI signals
- Two built-in scalers
- Connect to 4:2:2 engine



DANTE Expansion Interface

XI-DANTE

- DANTE audio interface
- Connect 16 input channels and 16 output channels to the internal audio processor

SPECIFICATIONS V-1200HD

| VIDEO | |
|-------------------------------|--|
| Processing | 4:4:4 (Y/Pb/Pr/RGB), 10-bit/4:2:2 (Y/Pb/Pr), 10-bit |
| Input Connectors | 3G/HD/SD-SDI: BNC type x 10 * Conforms to SMPTE 424M (SMPTE 425M-AB), 292M, 259M-C HDMI: type A x 2 (HDMI INPUT 1-2) * HDCP Not Supported HDMI: type A x 2 (HDMI INPUT 3-4) * HDCP Supported, Multi-format Supported |
| Output Connectors | 3G/HD/SD-SDI: BNC type x 6 * Conforms to SMPTE 424M (SMPTE 425M-AB), 292M, 259M-C HDMI: type A x 2 (HDMI OUTPUT 1-2) * HDCP Supported HDMI: type A x 2 (HDMI OUTPUT MULTI-VIEW 1 * HDCP Not required, 1080/60p) (HDMI OUTPUT MULTI-VIEW 2 * HDCP Required, 1080/60p) |
| Formats | SDI: 480/59.94i *1, 576/50i *1, 720/59.94p *1, 720/50p *1, 1080/59.94i, 1080/50, 1080/59.94p, 1080/50, 11U-R BT.601-5 **HOMI: 480/59.94i, 576/50i, 480/59.94p, 576/50p, 720/59.94p, 720/50p, 1080/59.94i, 1080/59.94p, 576/50p, 720/59.94p, 720/50p, 1080/59.94i, 1080/59.94p, 1080/50p, 1024 x 768/60 *2, 1280 x 720/60 *2, 1280 x 800/60 *2, 1280 x 720/60 *2, 1400 x 1050/60 *2, 1600 x 1200/60, 1920 x 1080/60, 1920 x 1200/60 RB **Conforms to CEA-861-E, VESA DMT Version 1.0 Revision 11 **The output format of HDMI 1-2 and SDI is always the same **Frame rate is 59.94 (NTSC) or 50 (PAL) **MULTI-VIEW 1-2 output is 1080/60p always **I: Features to be added by planned firmware update **2: Output refresh rate is 75 Hz when frame rate is set to 50 Hz |
| Effects (4:2:2 Processing) | M/E: 1M/E, 1.5M/E, 2M/E (9types) Transition: Mix, NAM *3, FAM *3, Cut, Wipe Composition (Keyer): 4 (PinP, Luminance Key, Chroma Key, External Key supported) AUX: 2 Others: Output Fade, Output Freeze, Output Capture, Composition Edit, SDI Output Patchbay *These effects depend on M/E type *3: PGM/PST only |
| Effects (4:4:4 Processing) | M/E: 1M/E, Matrix, Scaler Input: 4 (4:2:2 Processing outputs x 2, HDMI INPUT 3, HDMI INPUT 4) Transition: Mix, Cut Composition (Keyer): 1 (PinP, Luminance Key) Others: HDCP Supported, Output Fade, Output Cropping, Signal Generator * These effects depend on M/E type |
| Still Image | Input: 2 Internal Memory: 16 Maximum Size: 1920 x 1080 pixels Format: Windows Bitmap File (.bmp) 24 bit per pixel, uncompressed Portable Network Graphic File (.pmg) * Alpha Channel Supported |
| Multi-viewer | MULTI-VIEW 1 (4:2:2 Processing): 16/10 screens, Label, Tally * HDCP Not Supported MULTI-VIEW 2 (4:4:4 Processing): 4 screens, Label, Tally, OSD Setup Menu * HDCP Required |

| Processing | Sampling Rate: 24 bits/48 kHz |
|-------------------------------|--|
| Input Connectors | 3G/HD/SD-SDI: BNC type x 4 (Ch7-10), HDMI x 4, AUDIO IN (XLR) L (1/2), R (3/4) * Analog Audio or AES/EBU |
| Output Connectors | 3G/HD/SD-SDI: BNC type x 4 (Ch1-4), HDMI x 4, AUDIO OUT (XLR) L (1/2), R (3/4) * Analog Audio or AES/EBU |
| Input Level and impedance | AUDIO IN: +4 dBu (Maximum: +22 dBu, 15 k ohms) |
| Output Level and impedance | AUDIO OUT: +4 dBu (Maximum: +22 dBu, 600 ohms) |
| Formats | SDI: Linear PCM, 24 bits, 48 kHz, 16ch * Conforms to SMPTE 299M, SMPTE 272M-C HDMI: Linear PCM, 24 bits, 48 kHz, 2ch AES/EBU: Linear PCM, 24 bits, 48 kHz, 4ch |
| Effects | Patchbay: 92 inputs x 92 outputs Delay: 16ch Mixer: 16ch (Channel Effects: 3-Band EQ, Delay/ Master Effects: Mastering, 3-Band EQ, Reverb) |
| OTHERS | |
| Expansion Slot | Slot: 2 * The maximum number of channels for the two slots in total is 2 inputs/2 outputs for video and 16 inputs/16 outputs for audio * Features to be added by planned firmware update |
| Reference | Input: BNC type x 1 * Black Burst (Sync to frames), Bi-Level, Tri-Level Output/Through: BNC type x 1 * Black Burst (Sync to frames) |
| External Connectors | RS-232: D-Sub 9-pin type (Male) x 1 * For Remote Control RS-422: D-Sub 9-pin type (Female) x 1 * For VISCA Control TALLY/GPIO: D-sub 25-pin type (Female) x 1 (Input: 8, Output/Tally: 16) LAN: RJ45 100Base-TX (Connect to V-1200HDR or Computer) USB: A type x 2 (USB Memory/Use for future expansion) |
| Preset Memory | 8 * Last Memory Function |
| User Function | 32 * 16 buttons x 2 banks |
| Remote Camera Control | Connector: RS-422 D-Sub 9-pin type (Female) x 1 Protocol: VISCA |
| Remote Controller | V-1200HDR Control Surface * Option V-1200HD RCS * Windows 7 SP1 or higher is supported. |
| Power Supply | AC 117 V, AC 220 V, AC 230 V, AC 240 V (50/60 Hz) DC 24 V (XLR-4-32 type) * Redundant Power Supply |
| Power Consumption | 90 W/0.8 A (117V), 90 W/0.5 A (220V, 230V, 240V), 90 W/3.75 A (DC 24V) * When expansion slot is void |
| Accessories | 482 (W) x 357 (D) x 133 (H) mm 19 (W) x 14-1/16 (D) x 5-1/4 (H) inches * EIA-3U rack mount size |
| Dimensions | 9.0 kg, 19 lbs 14 oz |
| Weight | Power Cord, Rubber Feet × 4, Owner's Manual |
| | |


^{* 0} dBu=0.775 Vrms * This product is a Class A digital device under FCC part 15. * In the interest of product improvement, the specifications and/or appearance of this unit are subject to change without prior notice.

SPECIFICATIONS V-1200HDR

| Display | 7 inch 800 x 480 Graphic color LCD (touch screen) x 2 |
|-------------------|---|
| Video Input | HDMI (type A) x 2 * 1920 x 1080/60p, HDCP Supported |
| Video output | HDMI (type A) x 1* Use for future expansion |
| Others | USB: type A x 1 * USB Memory, USB: type B x 1 * Use for future expansion LAN: RJ45 100Base-TX (Connect to V-1200HD) PHONES jack: Stere 01/4-inch phone type x 1 (80 mW + 80 mW, 32 ohms) Internal speakers (stereo) |
| Power Supply | AC Adaptor, DC 9 V to 16 V (XLR-4-32 type) * Can not be used at the same time. |
| Power Consumption | 36 W |
| Dimensions | 520 (W) \times 237 (D) \times 111 (H) mm, 20-1/2 (W) \times 9-3/8 (D) \times 4-3/8 (H) inches * Protruding parts not included. |
| | |

| AUDIO | |
|-------------------------------|--|
| Processing | Sampling Rate: 24 bits/48 kHz |
| Input Connectors | 3G/HD/SD-SDI: BNC type x 4 (Ch7-10), HDMI x 4, AUDIO IN (XLR) L (1/2), R (3/4) * Analog Audio or AES/EBU |
| Output Connectors | 3G/HD/SD-SDI: BNC type x 4 (Ch1-4), HDMI x 4, AUDIO OUT (XLR) L (1/2), R (3/4) * Analog Audio or AES/EBU |
| Input Level and impedance | AUDIO IN: +4 dBu (Maximum: +22 dBu, 15 k ohms) |
| Output Level and impedance | AUDIO OUT: +4 dBu (Maximum: +22 dBu, 600 ohms) |
| Formats | SDI: Linear PCM, 24 bits, 48 kHz, 16ch * Conforms to SMPTE 299M, SMPTE 272M-C HDMI: Linear PCM, 24 bits, 48 kHz, 2ch AES/EBU: Linear PCM, 24 bits, 48 kHz, 4ch |
| Effects | Patchbay: 92 inputs x 92 outputs Delay: 16ch Mixer: 16ch (Channel Effects: 3-Band EQ, Delay/ Master Effects: Mastering, 3-Band EQ, Reverb) |
| OTHERS | |
| | Slot: 2 |
| Expansion Slot | * The maximum number of channels for the two slots in total is 2 inputs/2 outputs for video and 16 inputs/16 outputs for aud * Features to be added by planned firmware update |
| Reference | Input: BNC type x 1 * Black Burst (Sync to frames), Bi-Level, Tri-Level Output/Through: BNC type x 1 * Black Burst (Sync to frames) |
| External Connectors | RS-232: D-Sub 9-pin type (Male) x 1 * For Remote Control RS-422: D-Sub 9-pin type (Female) x 1 * For VISCA Control TALLY/GPIO: D-sub 25-pin type (Female) x 1 (Input: 8, Output/Tally: 16) LAN: RJ45 100Base-TX (Connect to V-1200HDR or Computer, USB: A type x 2 (USB Memory/Use for future expansion) |
| Preset Memory | 8 * Last Memory Function |
| User Function | 32 * 16 buttons x 2 banks |
| Remote Camera Control | Connector: RS-422 D-Sub 9-pin type (Female) x 1 Protocol: VISCA |
| Remote Controller | V-1200HDR Control Surface * Option V-1200HD RCS * Windows 7 SP1 or higher is supported. |
| Power Supply | AC 117 V, AC 220 V, AC 230 V, AC 240 V (50/60 Hz) DC 24 V (XLR-4-32 type) * Redundant Power Supply |
| Power Consumption | 90 W/0.8 A (117V), 90 W/0.5 A (220V, 230V, 240V), 90 W/3.75 A (DC 24V) * When expansion slot is void |
| Accessories | 482 (W) x 357 (D) x 133 (H) mm 19 (W) x 14-1/16 (D) x 5-1/4 (H) inches * EIA-3U rack mount size |
| Dimensions | 9.0 kg, 19 lbs 14 oz |
| Weight | Power Cord, Rubber Feet × 4, Owner's Manual |

MULTI-FORMAT VIDEO SWITCHER



Four multi-format channels at the pinnacle of HD picture quality

- 4 Channels (12 Inputs 4 x HDMI, RGB/Component, Composite)
- 3 outputs (HDMI/RGB/Component/Composite+HDMI/RGB/ Component + HDMI)
- 10-bit 4:4:4 internal processing (*8-bit 4:2:2 output processing)
- 1 M/E (PinP) + DSK

- Built-in frame synchronizers and scalers on all inputs
- Input status LEDs
- Full HDCP support
- Preview monitor output (Four-way split screen for Inputs, PST, PGM, or DSK)
- Audio embedding
- Audio delay to align the timing with video for perfect lip sync















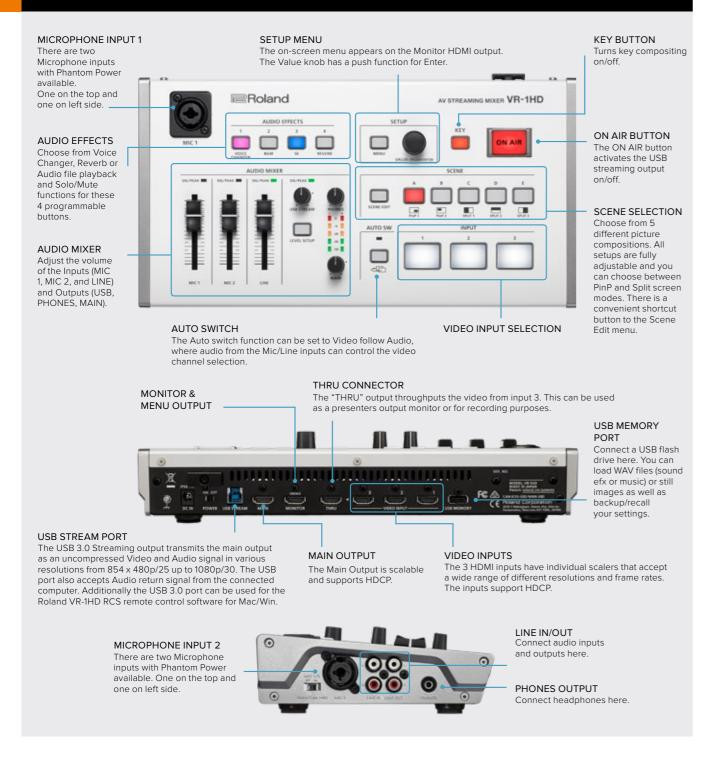
SPECIFICATIONS V-40HD

| VIDEO PROCE | 331NG |
|---------------|--|
| Sampling Rate | 4:4:4 (Y/Pb/Pr), 10 bits * Output signal processing is 4:2:2/8-bit |
| AUDIO PROCE | SSING |
| Sampling Rate | 24 bits/48 kHz, 2ch |
| INPUT FORMA | TS |
| HDMI Video | 480/59.94i, 576/50i, 480/59.94p, 576/50p, 720/59.94p, 720/50p, 1080/59.94i, 1080/50i, 1080/59.94p, 1080/50p, 640 x 480/60 Hz, 800 x 600/60 Hz, 1024 x 768/60 Hz, 1280 x 768/60 Hz, 1280 x 1024/60 Hz, 1366 x 768/60 Hz, 1400 x 1050/60 Hz, 1600 x 1200/60 Hz, 1920 x 1080/60 Hz, 1920 x 1200/60 Hz * The video signal frame rate must match with the unit's frame rate setting 1' 2' |
| HDMI Audio | Linear PCM, 24 bits/48 kHz, 2ch |
| RGB/Component | 480/59.94i, 576/50i, 480/59.94p, 576/50p, 720/59.94p, 720/50p, 1080/59.94i, 1080/50i, 1080/59.94p, 1080/50p, 640 x 480/60 Hz, 800 x 600/60 Hz, 1024 x 768/60 Hz, 1280 x 768/60 Hz, 1280 x 1024/60 Hz, 1366 x 768/60 Hz, 1400 x 1050/60 Hz, 1600 x 1200/60 Hz, 1920 x 1080/60 Hz, 1920 x 1200/60 Hz *The video signal frame rate must match with the unit's frame rate setting. |
| Composite | NTSC, PAL |
| OUTPUT FORM | MATS |
| HDMI Video | 480/59.94i, 576/50i, 480/59.94p, 576/50p, 720/59.94p, 720/50p, 1080/59.94i, 1080/50i, 1080/59.94p, 1080/50p, 640 x 480/60 Hz, 800 x 600/60 Hz, 1024 x 768/60 Hz, 1280 x 768/60 Hz, 1280 x 1024/60 Hz, 1366 x 768/60 Hz, 1400 x 1050/60 Hz, 1600 x 1200/60 Hz, 1920 x 1200/60 Hz The output refresh rates of 640 x 480 to 1400 x 1050 are 75 Hz when the unit's frame rate setting is 50 Hz |
| HDMI Audio | Linear PCM, 24 bits/48 kHz, 2ch |
| | |

| RGB/Component | 480/59.94p, 576/50p, 720/59.94p, 720/50p, 1080/59.94p, 1080/50p 640 x 480/60 Hz, 800 x 600/60 Hz, 1024 x 768/60 Hz, 1280 x 768/60 Hz, 1280 x 1024/60 Hz, 1366 x 768/60 Hz, 1400 x 1050/60 Hz, 1600 x 1200/60 Hz, 1920 x 1200/60 Hz * The output refresh rates of 640 x 480 to 1400 x 1050 are 75 Hz when the unit's frame rate setting is 50 Hz *112 | |
|------------------------|--|--|
| Composite | NTSC, PAL | |
| Preview (HDMI) | Video: 1920 x 1080/60 Hz (fixed) * When INPUT is selected, the sources are displayed using a reduced frame rate Audio: Linear PCM, 24 bits/48 kHz, 2ch | |
| SIGNAL LEVEL/IMPEDANCE | | |
| RGB/Component | Signal level: 0.7Vp-p (H, V: 5VTTL) Impedance: 75 ohms | |
| Composite | Signal level: 1.0 Vp-p (luminance), 0.286 Vp-p (chroma [NTSC]), 0.3 Vp-p (chroma [PAL]) Impedance: 75 ohms | |
| Analog Audio | Nominal input level: +4 dBu Maximum Input Level: +22 dBu Impedance: 15 k-ohms | |
| VIDEO EFFECTS | | |
| Transition | Mix, Cut, Wipe (9 patterns | |
| Composition | Picture in Picture, DSK (Luminance Key, Chroma Key) | |

| VIDEO EFFECTS | | |
|--------------------------|--|--|
| Transition | Mix, Cut, Wipe (9 patterns | |
| Composition | Picture in Picture, DSK (Luminance Key, Chroma Key) | |
| AUDIO EFFECTS | | |
| Delay | 0.0 to 12.0 frames | |
| OTHERS | | |
| Dimensions | 317 (W) x 266 (D) x 108 (H) mm 12-1/2 (W) x 10-1/2 (D) x 4-1/4 (H) inches | |
| Weight | 3.4 kg, 7 lbs 8 oz (excluding AC Adaptor) | |
| Weight (excl. AC adapt.) | 1.2 kg, 2 lbs 10-2/5 oz | |

^{*1:} Conforms to VESA DMT Version 1.0 Revision 11



VR-1HD makes it easier than ever to broadcast live

- Three HDMI inputs that accept HD and computer video resolutions
- Two-studio quality XLR microphone inputs and line input
- Mic input for a goose neck microphone making it easy for hands-free and headset-free performances
- Scene switching functionality, with five pre-set scenes that can be included in any live stream
- Audio Effects functionality allows sound effects, jingles and theme songs in videos/performances
- Auto Switching modes make it easy to put on a one-person show
- Functions as its own audio engineer with automatic mixing functions and built in "equalizers", "gates" and "compressors" to balance out changes in volume when speaking or singing to ensure professional sound performance
- Voice Changer effect from Roland's VT series of Voice
 Transformers can instantly transform any performer's sound
- Stream performances and presentations easily through a computer's USB 3.0 ports

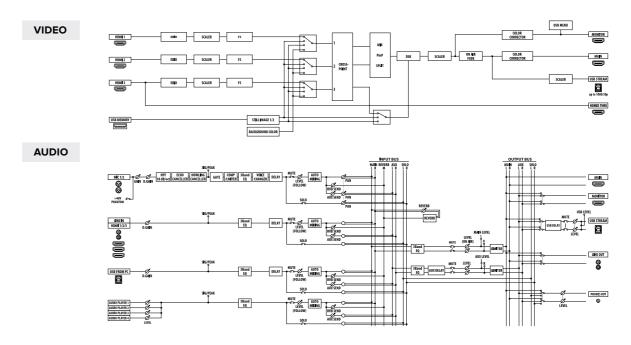








BLOCK DIAGRAM



Real engagement in realtime

If you're a content creator seeking maximum engagement, livestreaming outperforms uploaded video by a significant margin; audiences are larger, watch for longer and post more comments. Roland's VR-1HD lets you broadcast dynamic multi-camera livestreams, complete with amazing picture and sound that easily outshines 'standard' livestreams from a mobile phone or static webcam. Whether you're a creator, gamer, commentator or presenter, it's the easy way to livestream with high production standards. And since you're going to get more comments, ensure they're good ones with the VR-1HD.

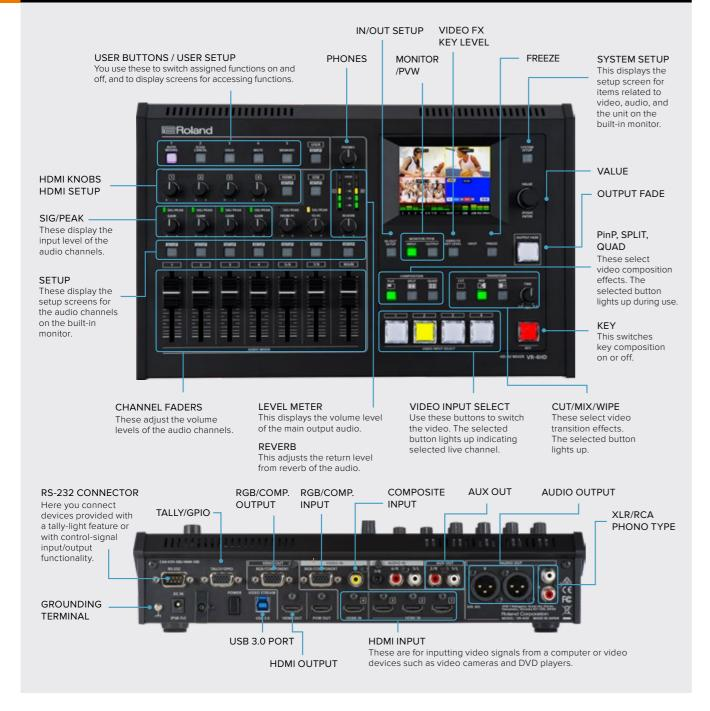
SPECIFICATIONS VR-1HD

| VIDEO | |
|-------------------|--|
| Processing | 4:4:4 (Y/Pb/Pr), 10-bit |
| Input Connectors | VIDEO INPUT 13 connectors: HDMI type A x 3 * HDCP Supported. * Multi-format Supported |
| Output Connectors | MAIN connector: HDMI type A * HDCP Supported MONITOR connector: HDMI type A * HDCP Supported THRU connector: HDMI type A * HDCP Supported USB STREAM port: USB B type |
| nput formats | 480/59.94i, 576/50i, 480/59.94p, 576/50p, 720/59.94p, 720/50p, 1080/59.94i, 1080/50i, 1080/59.94p, 1080/50p, VGA (640 x 480/60 Hz), SVGA (800 x 600/60 Hz), XGA (1024 x 768/60 Hz), HD (1280 x 720/60 Hz), WXGA (1280 x 800/60 Hz), SXGA (1280 x 1024/60 Hz), FWXGA (1366 x 768/60 Hz), SXGA+ (1400 x 1050/60 Hz), UXGA (1600 x 1200/60 Hz), FHD (1920 x 1080/60 Hz), WXGA (1920 x 1200/60 Hz) * The refresh rate is the maximum value of each resolution * Conforms to VESA DMT Version 1.0 Revision 11 * 1920 x 1200, 60 Hz: Reduced blanking * The video signal frame rate can be selected at the SYSTEM menu (59.94 Hz or 50 Hz) |
| Output formats | MAIN, MONITOR connectors: 720/59.94p, 720/50p, 1080/59.94i, 1080/50i, 1080/59.94p, 1080/50p, 1080/59.94i, 1080/50i, 1080/59.94p, 1080/50p XGA (1024 x 768/60 Hz) (*1), WXGA (1280 x 800/60 Hz) (*1), SXGA+ (1400 x 1050/60 Hz) (*1), UXGA (1600 x 1200/60 Hz) (*1), FHD (1920 x 1080/60 Hz) WUXGA (1920 x 1200/60 Hz) ** The video signal frame rate can be selected at the SYSYTEM menu (59.94 or 50). (*1) Output refresh rate is 75 Hz when frame rate is set to 50 Hz. USB STREAM port: 854 x 480/29.97p, 854 x 480/25p, 854 x 480/59.94p, 854 x 480/50p, 720/29.97p, 720/59.94p, 720/50p, 1080/29.97p, 1080/25p ** The video signal frame rate can be selected at the SYSTEM menu |
| Still Image | (59.94 Hz or 50 Hz) Maximum Size: 1920 x 1200 pixels Format: Windows Bitmap File (.bmp) 24 bit per pixel, uncompressed * It can be loaded up to 2 files from USB memory at startup. |
| Video Effects | Scene: PinP, Split Transition: Black fade, Mix fade Key Composition: Luminance key Other: Still Image playback, Output fade (Audio, Video: WHITE or BLACK), Test pattern output |

| AUDIO | |
|-------------------------|--|
| Audio Processing | Sample rate: 48 kHz, 24 bits |
| Audio formats | VIDEO INPUT 13 connectors: Linear PCM, 48 kHz, 24 bits, stereo USB STREAM port: Linear PCM, 48 kHz, 16 bits, stereo |
| Input Connectors | VIDEO INPUT 13 connectors: HDMI type A MIC IN 12 jacks: Combo type (XLR, 1/4-inch TRS phone), phantom power (DC 48 V, 10 mA Max) LINE IN jacks: RCA phono type USB STREAM port: USB B type |
| Output Connectors | MAIN connector: HDMI type A MONITOR connector: HDMI type A LINE OUT jacks: RCA phono type USB STREAM port: USB B type PHONES jack: Stereo miniature phone type |
| Nominal Input Level | MIC IN 12 jacks: -60+4 dBu (Maximum input level: +28 dBu) LINE IN jacks: -10 dBu (Maximum input level: +8 dBu) |
| Input Impedance | MIC IN 12 jacks: Minimum 10 k ohms (balanced, HEAD AMP GAIN: 0+17 dBu), Minimum 5 k ohms (balanced, HEAD AMP GAIN: +17+6 dBu) LINE IN jacks: 15 k ohms |
| Nominal Output Level | LINE OUT jacks: -10 dBu (Maximum input level: +8 dBu) PHONES jack: 92 mW + 92 mW (32 ohms) |
| Output Impedance | LINE OUT jacks: 1 k ohms PHONES jack: 10 ohms |
| Audio Effects | Auto mixing, Echo canceller, Howling canceller, EQ, Delay, Compress HPF, Gate, Reverb, Limiter, Voice changer |
| Audio Player | Number of Players: 4 Data Format: WAV (Linear PCM, 48 kHz, 16 bits stereo/44.1 kHz, 16 bits, stereo) |
| COMMON SEC | TION |
| Connectors | USB MEMORY port (HOST): USB A type (For USB flash drive, Still imag Audio player) USB STREAM port (DEVICE): USB B type (For USB-VIDEO (USB 3.0) USB-AUDIO stereo (USB 2.0): 1 IN/1 OUT, Remote control) DC IN Jack |
| Functions | Scene memory: 5, Panel lock function, EDID emulator, Auto switching (Auto scan, Beat sync switching, Video follow audio) |
| Power Supply | AC Adaptor |
| Current Draw | 2 A |
| Power Consumption | 24 W |
| Operating Temp. | +0 to +40 degrees Celsius, +32 to +104 degrees Fahrenheit |
| Dimensions | 314 (W) x 169 (D) x 66 (H) mm, 12-3/8 (W) x 6-11/16 (D) x 2-5/8 (H) inches |
| Weight | 1.6 kg, 3 lbs 9 oz |
| Accessories | Startup Guide, Leaflet "USING THE UNIT SAFELY", AC adaptor, Power cord |

23

0 dBu=0.775 Vrr



All-in-one HD AV mixer with built-in USB 3.0 for web streaming and recording

- All-in-one portable production solution
- Easy to use with dedicated hardware controls and audio faders and integrated touch screen preview monitor
- 6 input, 4-Channel Video Switcher
- Supports HDMI, RGB/Component, and Composite Video Inputs Up to 1080p
- Input 4's scaler now supports a wider range of video and VESA resolutions
- Built-in Scaler via CH4

24

- 18-channel digital audio mixer with XLR, TRS, and RCA jacks along with audio from HDMI inputs
- Embedding and de-embedding of audio with delay settings

- Auto Mixing and Echo Canceling function
- Composition effects including DSK, picture-in-picture etc.
- Capturing a still Image from Input Video on channel 4
- Built-in touch quad-input multi-viewer with audio metering
- External Multi-View Output through HDMI
- HDCP Support
- USB3.0 Video/Audio Output up to 1080/30p (uncompressed) and Audio Loopback feature
- Software control using VR-4HD RCS application for Mac and PC and remote control via USB connection
- Sending a still image to the VR-4HD by VR-4HD RCS
- Tally, GPIO connections



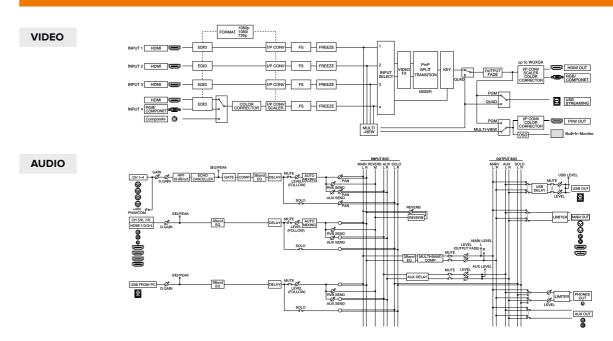








BLOCK DIAGRAM



Easy operation for pro results

The VR-4HD features professional quality broadcast controls and switches ensuring more accurate and faster operation than interfaces based on a computer style mouse and keyboard. The ability to simultaneously switch video with the push of a button and adjust audio with the push of a fader is invaluable and puts all of the essential features at the operator's fingertips.





SPECIFICATIONS VR-4HD

| VIDEO | |
|-------------------|--|
| Processing | 4:2:2 (Y/Pb/Pr), 8-bit |
| Input Connectors | INPUT 1-3: HDMI Type A (19 pins) x 3 * HDCP Supported INPUT 4: HDMI Type A (19 pins) x 1 * HDCP Supported RGB/COMPONENT (Mini D-sub 15-pin type) x 1 COMPOSITE (RCA phono type) x 1 * INPUT 4: HDMI , RGB/COMPONENT or COMPOSITE selected. |
| Output Connectors | MAIN OUT: HDMI Type A (19 pins) x 1 * HDCP Supported RGB/COMPONENT (Mini D-sub 15-pin type) x 1 PREVIEW OUT: HDMI Type A (19 pins) x 1 * HDCP Supported USB3.0: USB B type x 1 |
| Input formats | HDMI INPUT 1-3: 720/59.94p, 720/50p (SYSTEM FORMAT: 720p) 1080/59.94i, 1080/50i, 1080/59.94p, 1080/50p (SYSTEM FORMAT: 1080i, 1080p) INPUT 4: HDMI, RGB/COMPONENT: 480/59.94i, 576/50i, 480/59.94p, 576/50p, 720/59.94p, 720/50p, 1080/59.94i, 1080/50, 1080/59.94p, 1080/50p VGA (640 x 480/60 Hz), SVGA (800 x 600/60 Hz), XGA (1024 x 768/60 Hz), SVGA (1280 x 1024/60 Hz) WXGA (1280 x 768/60 Hz), SXGA+ (1400 x 1050/60 Hz) UXGA (1820 x 768/60 Hz), SXGA+ (1400 x 1050/60 Hz) UXGA (1600 x 1200/60 Hz), UXGA (1920 x 1200/60 Hz) COMPOSITE: 480/59.94i, 576/50i *The refresh rate is the maximum value of each resolution. *Conforms to VESA DMT Version 1.0 Revision 11. *1920 x 1200/60 Hz; Reduced blanking *The input interlaced video signal is converted to progressive video signal by internal processing. *The video signal frame rate can be selected at the SYSTEM menu (59.94 Hz or 50 Hz). |
| Output formats | MAIN OUT (HDMI, RGB/COMPONENT): 480/59.94i, 576/50i, 480/59.94p, 576/50p, 720/59.94p, 720/50p, 1080/59.94i, 1080/50i 1080/59.94p, 1080/50p, 720/59.94p, 720/50p, 1080/59.94i, 1080/50i 1080/59.94p, 1080/50p, 720/60p, 1080/59.94i, 1080/50i 1080/59.94p, 1080/50p, 746/60 Hz), SVGA (800 x 600/60 Hz), XGA (1024 x 768/60 Hz) WXGA (1280 x 768/60 Hz), SXGA (1280 x 1024/60 Hz) FWXGA (1366 x 768/60 Hz), SXGA+ (1400 x 1050/60 Hz) PKEVIEW OUT: 720/59.94p, 720/50p (SYSTEM FORMAT: 720p) 1080/59.94p, 1080/50j (SYSTEM FORMAT: 1080i) 1080/59.94p, 1080/50p (SYSTEM FORMAT: 1080p) USB3.0: 720/29.97p, 720/25p (SYSTEM FORMAT: 720p) 1080/29.97p, 1080/25p (SYSTEM FORMAT: 1080p) 1080/ |
| Video Effects | Transition: CUT, MIX (DISSOLVE/FAM/NAM/MOSAIC), WIPE (30 types) Effects: NEGATIVE, EMBOSS, COLORIZE, COLORPASS, POSTERIZ SILHOUETTE, MONOCOLOR, FINDEDGE (8 types) Composition: PinP, SPLIT, QUAD, KEY (Luminance Key, Chroma Key) |

| Audio Processing | Sampling rate: 24 bits/48 kHz |
|-------------------------------|---|
| | HDMI: Linear PCM, 24 bits/48 kHz, 2 ch |
| Audio formats | USB: Linear PCM, 16 bits/48 kHz, 2 ch |
| Input Connectors | AUDIO IN 1-4 (XLR/TRS combo type, phantom power) AUDIO IN 5-6 (RCA phono type) AUDIO IN 7/8 (Stereo miniature type) USB B type (stereo) |
| Phantom Power | DC 48 V (unloaded maximum), 10 mA (maximum load) * Current value per channel |
| Output Connectors | AUDIO OUT: L, R (XLR type) L, R (RCA phono type) AUX OUT: L, R (RCA phono type) USB: USB B type (stereo) PHONES: Stereo miniature type |
| Signal Level and Impedance | XLR/TRS combo type Input Signal Level: -60+4 dBu (Maximum: +22 dBu) Input Impedance: 10 k ohms (GAIN 023 dB), 5 k ohms (GAIN 2464 dI RCA phono type: Input Signal Level: -10 dBu (Maximum: +8 dBu) Input Impedance: 15 k ohms Output Signal Level: -10 dBu (Maximum: +8 dBu) Output Impedance: 1 k ohm XLR type: Output Signal Level: +4 dBu (Maximum: +22 dBu) Output Impedance: 600 ohms Miniature type: Input Signal Level: -15 dBu (Maximum: +3 dBu) Input Impedance: 15 k ohms Headphones: Output Signal Level: 75 mW +75 mW Output Impedance: 32 ohms |
| Audio Effects | Auto Mixing, Echo Cancel, EQ, Delay, Compressor, HPF, Gate, Reverb, Multi-Band Compressor, Limiter |
| OTHERS | |
| Other Connectors | RS-232: D-sub 9-pin type Tally/GPIO: Mini D-sub 15-pin type USB 3.0/2.0 (device): USB B type, USB-VIDEO (Super-Speed), USB-AUDIO 2 IN/2 OUT (Full-Speed), remote control from PC |
| Display | Graphic Color LCD, 320 x 240 dots, touch panel |
| Other Functions | MEMORY (8 types), FREEZE (input video captured) OUTPUT FADE (Audio, Video: WHITE or BLACK) |
| Power Supply | AC 115 V, AC 117 V, AC 220 V, AC 230 V, AC 240 V (50/60 Hz) |
| Current Draw | 3 A |
| Power Consumption | 36 W |
| Operating Temp. | +0 to +40 degrees Celsius, +32 to +104 degrees Fahrenheit |
| Dimensions | 339 (W) x 217 (D) x 87 (H) mm, 13-3/8 (W) x 8-9/16 (D) x 3-7/16 (H) inches |
| Weight (excl. AC adapt.) | 2.4 kg, 5 lbs 5 oz |
| Accessories | Owner's manual, AC adaptor, Power cord |

VR-50HD MK II

12-CHANNEL

AUDIO MIXER

audio mixer that

mixes audio from cameras in addition

four microphones,

players. Capturing and mixing 3G/HD/

SD-SDI/HDMI audio

in the audio mixer is

to sound from

also possible

I AN PORT

software.

OUTPUT

(USB 3.0).

This is used to

remotely control this unit from a web

browser or termina

USB STREAMING

Uncompressed up to 1080/59.94p

up to 720/29.97p (USB 2.0).

The VR-50HD

features a 12-channel digita

DIGITAL

MULTI-FORMAT AV MIXER

BUILT-IN PREVIEW

TOUCH MONITOR The large 7-inch touch panel can be

switched between

of inputs, still picture.

seven-way multiview, the quad view

and program out.

TRANSITION

You can choose to

cut, mix, or wipe

by pressing the

corresponding

transitionbutton

FOUR LAYER

COMPOSITION

RGB/COMPONENT

COMPOSITE INPUT

INPUT/OUTPUT

Up to 1080p.

The Time dial lets

you instantly apply

an effect time of 0 to 4 seconds. Even without a T-bar, it's possible to achieve flexible switching.

EFFECTS



from audio embedded in the 4 SDI or 4 HDMI inputs. The XLR jacks re-embedded into the SDI, HDMI, and analog outputs as are provided with selectable phantom power

3G/HD/SD SDI INPUT/OUTPUT

HDMI MULTI-VIEW OUTPUT

1080/59.94p with HDCP Seven-way multi-viewer.

HDMI OUTPUT Up to 1080p

Up to 1080p 3G SDI supports Level A and B. Each of the outputs are assignable from PGM, PVW, or AUX bus.

HDMI INPUT Up to 1080p, HDCP support.

Mark II, inspired by you

- 2 audio AUX outputs for dedicated record, streaming, or comfort monitor feeds
- New high-quality audio preamps and converters for crystal-clear sound
- Automatic audio mixing and video switching functions to support single operators
- Updated user interface for fast, trouble-free operation
- Direct control of select PTZ cameras from Canon, JVC and Panasonic over LAN

Loaded with new productivity features inspired directly from user feedback, the VR-50HD MK II Multi-Format AV Mixer is the next evolution of Roland's industry-leading, all-in-one AV switcher with USB 3.0 streaming. Easily operated by a single person, the VR-50HD MK II continues to deliver best-in-class connectivity and flexibility, allowing you to work a wide range of events with different I/O requirements.

All-in-one convenience and ultra-flexible connectivity

The powerful VR-50HD MK II is a completely self-contained AV solution, consolidating video switching, digital audio mixing, multi-viewer touchscreen control, and USB AV streaming into a single unit that's simple to run. And with the comprehensive rear patch panel, it's quick and easy to make on-the-fly input assignments to cross-points on the switcher.



Separate feeds for separate needs

Live streams, HD recording and the presenter comfort monitor often have separate visual needs from the main program output. The VR-50HD MK II has you covered, allowing you to send any of the connected input devices to a dedicated AUX output without affecting the main PGM destination. Use the AUX assignment panel buttons to switch the source, or synchronize the AUX output with the PGM (mixer) output to act as a built-in distribution amp.



Redesigned interface for free-flowing operation

The VR-50HD MK II not only does more, it's also easier to operate via a redesigned user interface. Drilling down into menus while switching is a thing of the past, thanks to dedicated broadcast-style buttons for AUX, PinP, and Still sources. Select, Solo, and Mute buttons are included for all audio channels, speeding up the monitoring process. And with the large touchscreen multi-view monitor, you can view and assign inputs, display up to four still images, execute preview/program functions, and much more.



Pro sound made easy

Great sound is always expected for events and live streams, but employing a dedicated audio engineer doesn't always fit the budget. The VR-50HD MK II eliminates this problem, offering a number of automation functions that allow a single operator to switch video and mix pro-level audio at the same time. Use Automix to balance audio levels, Video Follows Audio to switch cameras based on sound input, and Anti-Feedback to automatically tame howling mic feedback The VR-50HD MK II is also equipped with a variety of standard audio production inputs, including four XLR/TRS combo jacks with 48 V phantom power, four stereo pairs (two 1/4-inch and two RCA), and embedded audio from 3G/ HD/SD-SDI and HDMI.





Integrated PTZ camera control

Robotic pan-tilt-zoom (PTZ) cameras eliminate the need for multiple camera operators, provide great production coverage with studio-grade broadcast quality, and can be placed in discreet locations thanks to their small size. The VR-50HD MK II includes built-in support to directly control select Canon, JVC and Panasonic PTZ LAN cameras, so you don't need to employ a dedicated PTZ camera controller or operator. Up to six PTZ cameras can be operated at once via the LAN port.



Intelligence built in

The VR-50HD MK II is equipped with a number of intelligent audio mixing and video switching functions to enhance your workflow. See the VR-50HD MK II's intelligent functions in action.



4-layer composition and still store

Place keyed video on picture-in-picture, or superimpose a still image* on top of all layers and switch these effects on/off at any time.



*Still position and size compositing cannot be adjusted. *Still images are stored in volatile memory.

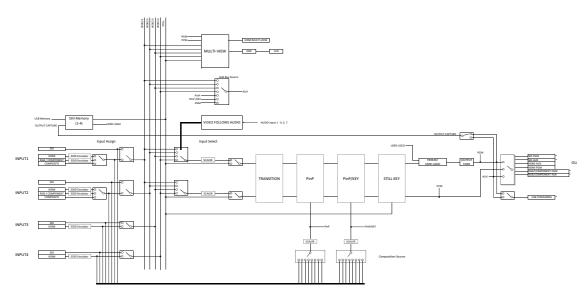
Easy, uncompressed streaming output with USB 3.0

The VR-50HD MK II uses the same connection technology as webcams, allowing you to capture and share events to reach a worldwide audience. Simply plug into a computer via USB 3.0 and use any streaming service that's able to use a webcam as its source. Everything is plug-and play, with no software to download or drivers to install. For recording to a web-ready full HD AV file, use Roland's free VR Capture software for Mac and Windows.

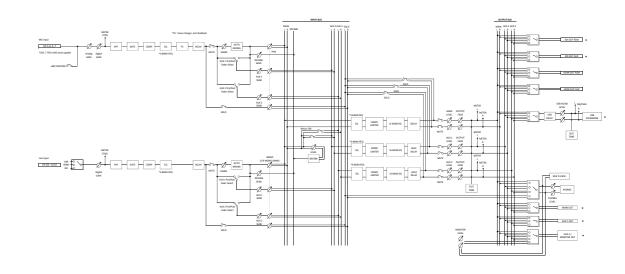


BLOCK DIAGRAM





AUDIO



SPECIFICATIONS VR-50HD MK II

| VIDEO | |
|----------------------------------|---|
| Processing | 4:4:4 (RGB), 10-bit, 4:4:4 (Y/Pb/Pr), 10-bit |
| Input Connectors | SDI IN 14 connectors: BNC type x 4 (INPUT 14) * Conforms to SMPTE 424M (SMPTE 425M-AB), 292M, 259M-C. HDMI IN 14 connectors: HDMI type A x 4 (INPUT 14) * HDCP Supported RGB/COMONENT IN 12 connectors: HD DB-15 type x 2 (INPUT 12) * INPUT 12: Select SDI, HDMI, RGB/COMPONENT or COMPOUSING menu. |
| Output Connectors | HSDI OUT (PGM, AUX) connectors: BNC type x 2 (PGM OUT, AUX OU * Conforms to SMPTE 424M (SMPTE 425M-AB), 292M, 259M-C HDMI OUT (PGM, AUX, MULTI-VIEW) connectors: Type A x 3 (PGM AUX OUT, MULTI-VIEW OUT) * HDCP Supported Analog RGB/HD-Comp.: Mini D-sub 15-pin type x 2 (PGM OUT, AUX OU |
| Input/Output Level and Impedance | Composite (COMPOSITE IN): 1.0 Vp-p 75 ohms Analog RGB (RGB/COMPONENT IN, RGM/COMPONENT OUT): 0.7 75 ohms (H, V: 5 VTTL) Analog HD (RGB/COMPONENT IN, RGB/COMPONENT OUT): 1.0 75 ohms (Sync-Signal: Bi-Level/Tri-Level) |
| | SDI (SDI IN, SDI OUT): 480/59.94i, 576/50i, 720/59.94p, 720/50; 1080/59.94i, 1080/50i, 1080/59.94p, 1080/50p * Conforms to SMPTE 274M, SMPTE 296M, ITU-R BT.601-5. |
| | HDMI (HDMI IN, HDMI OUT) (*1); 480/59.94i, 576/50i, 480/59.576/50p, 720/59.94p, 720/50p, 1080/59.94i, 1080/50i, 1080/59.1080/50p 1024 x 768/60 Hz (*2), 1280 x 720/60 Hz (*2), 1280 x 702/60 Hz (*2), 1280 x 1024/60 Hz (*2), 1400 x 1050/60 Hz, 1920 x 1080/60 |
| | HDMI (HDMI OUT MULTI-VIEW only) (*1): 1080/59.94p |
| | Component (RGB/COMPONENT IN, RGB COMPONENT OUT): 480/59.94i, 576/50i, 480/59.94p, 576/50p, 720/59.94p, 720/50p, 1080/59.94i, 1080/50i, 1080/59.94p, 1080/50p |
| Supported Video | RGB (RGB/COMPONENT IN, RGB/COMPONENT OUT) (*1): 1024 X 768/60 HZ (*2), 1280 X 720/60 HZ (*2), 1280 X 800/60 HZ (*2), 1280 1024/60 HZ (*2), 1400 X 1050/60 HZ, 1920 X 1080/60 HZ |
| Formats | COMPOSITE (COMPOSITE IN): NTSC, PAL |
| | *Note *1 Conforms to CEA-861-E or VESA DMT Version 1.0 Revision *2 Output refresh rate is 75 Hz when frame rate is set to 50 Hz. *The video signal frame rate must match the unit's frame rate settir *The output format of HDMI and RGB/Component is always the sar When a Video format is selected, component signal is output from to RGB/COMPONENT connector. When a RGB format is selected, RGB signal is output from the RGB/COMPONENT connector. |
| | USB-VIDEO (USB STREAMING): 480/29.97P, 576/25P, 480/59.94P, 576/50P, 720/29.97P, 720/25P, 720/59.94P, 720/50P, 1080/29.97P, 1080/25P, 1080/59.94P, 1080/50P |
| | Still Image: Windows(R) Bitmap File (.bmp) * Maximum 1920 x 1080 pixels, 24-bit per pixel, uncompressed. * It can be loaded up to 4 files from USB memory. |
| Effects | Transition: Mix, Cut, Wipe (9 patterns) Composition: PinP, Chrominance Key, Luminance Key |


| SYSTEM RECOMMENDATIONS | |
|------------------------|--|
| Windows | Windows 8.0 and higher |
| Mac | OS X 10.7 and higher * When recording data in the HD size, use OS X 10.8.5 or later. |
| Common | lvy Bridge Core i5 and higher 8GB Memory or more USB 3.0 (supported USB3.0 Intel Chipset e.g. 7Series) |

| AUDIO | | |
|-------------------------|---|--|
| Audio Processing | Sampling Rate: 24 bits, 48 kHz | |
| Audio formats | SDI (SDI IN, SDI OUT): Linear PCM, 24 bits, 48 kHz, 2 ch *SMPTE 299M, SMPTE 272M-C HDMI (HDMI IN, HDMI OUT): Linear PCM, 24 bits, 48 kHz, 2 ch USB-AUDIO (USB STREAMING): Linear PCM, 16 bits, 48 kHz, 2 ch | |
| Input Connectors | AUDIO IN 14 jacks: Combo type (XLR, 1/4-inch TRS phone), balanced, phantom power (DC 48 V, 10 mA Max) AUDIO IN 58 jacks (1/4-inch TRS phone type) (LINE 12) * AUDIO IN 5 and 7 are mic level capable. (MIC 5, 7) AUDIO IN 912 jacks (RCA phono type) (LINE 34) | |
| Output Connectors | AUDIO OUT MAIN (L, R) jacks: XLR type AUDIO OUT AUX 1 (L, R) jacks: RCA phono type AUDIO OUT AUX 2/MONITOR (L, R) jacks: 1/4-inch TRS phone type PHONES jack: Stereo 1/4-inch phone type PHONES jack: Stereo miniature type | |
| Nominal Input Level | AUDIO IN 14 jacks: -64 to +4 dBu (Maximum input level: +24 dBu) AUDIO IN 5, 7 jacks: -64 to +4 dBu (Maximum input level: +24 dBu) AUDIO IN 6, 8 jacks: +4 dBu (Maximum input level: +24 dBu) AUDIO IN 9-12 jacks: -10 dBu (Maximum input level: +9 dBu) | |
| Input Impedance | AUDIO IN 14 jacks: 30 k ohms, AUDIO IN 58 jacks: 30 k ohms, AUDIO IN 912 jacks: 7 k ohms | |
| Nominal Output Level | AUDIO OUT MAIN L-R jacks: +4 dBu (Maximum output level: +24 dBu) AUDIO OUT AUX 1 jacks: -10 dBu (Maximum output level: +8 dBu) AUDIO OUT AUX 2/MONITOR jacks: +4 dBu (Maximum output level: +24 dBu) Headphones: 72 mW + 72 mW (32 ohms load) | |
| Output Impedance | AUDIO OUT MAIN L-R jacks: 600 ohms, AUDIO OUT AUX 1 jacks: 1 k ohms AUDIO OUT AUX 2/MONITOR jacks: 600 ohms, Headphones: 30 ohms | |
| Residual Noise Level | U-92 dBu (All faders: Min) -89 dBu ((MAIN) Fader: Unity, Channel faders: Unity only one INPUT1 channel, Preamp gain: Min) -60 dBu ((MAIN) Fader: Unity, Channel faders: Unity only one INPUT1 channel, Preamp gain: Max) * Input 150 ohms terminate * Output Connector: AUDIO OUT MAIN (L, R) jacks, AUDIO OUT AUX 2/ MONITOR jacks | |
| (IHF-A, typ.) | -100 dBu (All faders: Min) -98 dBu ([MAIN] Fader: Unity, Channel faders: Unity only one INPUT1 channel, Preamp gain: Min) -74 dBu ([MAIN] Fader: Unity, Channel faders: Unity only one INPUT1 channel, Preamp gain: Max) * Input 150 ohms terminate * Output Connector: AUDIO OUT AUX 1 (L, R) jacks | |
| | Auto mixing, Anti-feedback, 4-Band EQ, Delay, Compressor, HPF, Noise Gate, Reverb, Limiter, Voice changer, 15-Band EQ | |
| Audio Effects | Channel Effects(common): HPF, Compressor, Noise Gate, 4-Band EQ, Delay Channel Effects(FX Block): Anti-feedback, Voice changer Master Effects: 4-Band EQ, Compressor, Limiter, Reverb, 15-Band EQ | |
| OTHERS | | |
| Remote Control | RS-232C connector: D-sub 9 pin type LAN connector: RJ45 100BASE-TX | |
| USB Interface | USB MEMORY port (HOST): USB A type for USB MEMORY(USB flash drive, Still image) USB port (HOST): USB A type(Use for future expansion) USB STREAMING port (DEVICE): USB B type for USB-VIDEO(SuperSpeed/Hi-Speed), USB-AUDIO (Full-Speed) | |
| Other Functions | Preset Memory (8 types), Panel lock function, EDID emulator, Auto switching (Video follows audio), Remote Camera Control | |
| Display | 7 inch Graphic color LCD 800 x 480 dots (touch screen) | |
| Power Supply | AC Adaptor, Secondary AC Adaptor DC 9 V to 16 V (XLR-4-32 type) | |
| Current Draw | 2.8 A | |
| Power Consumption | 67 W | |
| | +0 to +40 degrees Celsius, +32 to +104 degrees Fahrenheit | |
| Dimensions | 437 (W) x 325 (D) x 125 (H) mm, 17-1/4 (W) x 12-13/16 (D) x 4-15/16 (H) inches | |
| | 5.9 kg kg, 13 lbs 1 oz | |
| Accessories | Startup Guide, Leaflet "USING THE UNIT SAFELY", AC adaptor Power cord, Ground Cord | |

29

0 dBu=0.775 Vrms

MULTI-FORMAT MATRIX SWITCHER



A versatile and compact switcher with multi-screen output and video compositing

- A table-top matrix switcher, with a similar width as a a 13" laptop, equipped with four HDMI inputs and outputs
- High-quality 10-bit 4:4:4 processing
- Frame synchronizer and scaler on all inputs
- Three operation modes Matrix Mode allow switching of 4 sources to any of 4 outputs
- Switcher Mode allows PinP, key-compositing, and dissolve transitions
- Split Mode allows PinP of up to three inset windows
- Built-in eight-channel digital audio mixer handles audio from four HDMI signals and stereo analog input
- Built-in EDID emulator, and HDCP-compliant
- Still images can be loaded from a USB flash drive







MATRIX MODE



Four input video signals can be individually switched to one of four outputs. Since a scaler is provided for

each of the four inputs, you can connect a mix of video devices such as cameras, PCs, media players, Blu-ray discs, or smartphones. You can switch between videos by fading-in/out and can adjust desired transition time using the TIME knob.

SWITCHER MODE



This mode lets you use a cross-dissolve to seamlessly transition between sources, or use

PinP or key-compositing. A multi-view input preview can be output from HDMI OUT 4 for confirming input sources while operating the unit.*1 If you're not using PinP or key-compositing, you can use an AUX bus to output a separate video signal to a confidence monitor or other destination. *1 Skip-frame display

SPLIT MODE

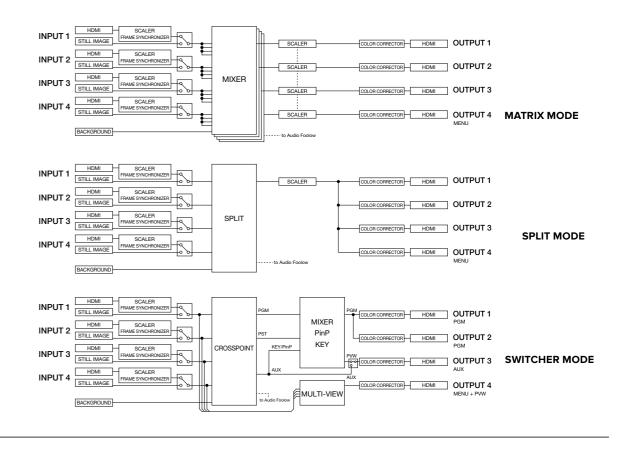


This mode composites multiple videos into a single screen for output. Up to three small screens can be

composited into a background video. The position, size and layering order of the inset screens can be individually set. This is useful when it is required show multiple videos simultaneously, such as when recording e-learning content or presentations.

BLOCK DIAGRAM

VIDEO



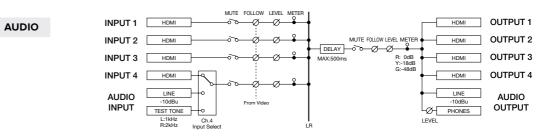
Power Supply

Current Draw

Weight

Accessories

Power Consumpti



SPECIFICATIONS XS-1HD

| | VIDEO | | |
|--|------------------|------------------------|---|
| | Processing | | 4:4:4 (Y/Pb/Pr, RGB), 10 bits / 4:2:2 (Y/Pb/Pr), 10 bits |
| | Input Connectors | | HDMI: HDMI type A x 4 (HDMI INPUT 14) *HDCP Supported |
| | Output C | onnectors | HDMI: HDMI type A x 4 (HDMI OUTPUT 14) *HDCP Supported |
| | Formats | | 480/59.94i (*1), 576/50i (*1), 480/59.94p (*1), 576/50p (*1), 720/59.94p, 720/50p, 1080/59.94i, 1080/59.94p, 1080/50p, 800×600/60 (*1), (*2), 1024-758/60 (*2), 1280-720/60 (*2), 1280-800/60 (*2), 1366-768/60 (*2), 1280-1024/60 (*2), 1400-1200/60, 1920-1200/60, 1920-1200/60 RB *Conforms to CEA-861-E/VESA DMT Version 1.0 Revision 11 *Frame rate is 59.94 Hz (NTSC) or 50 Hz (PAL). |
| | | Output Mode | Switcher, Split, Matrix |
| | | Transition | Mix, Cut (*3) |
| | Still Image | Composition (Keyer) | 1(*3) |
| | | Others | HDCP Supported, Test Pattern Generator |
| | | Internal Memory | 1 |
| | | Maximum Size | 1920×1200 |
| | 3 | Format | Windows Bitmap File (.bmp) 24 bit per pixel, uncompressed |
| | | | |

(*1) Input only.
(*2) Output refresh rate is 75 Hz when frame rate is set to 50 Hz.

(*3) These effects depends on Output Mode.

| AUDIO | | |
|------------------------|---------------------|---|
| Processing | Sampling Rate | 24 bits/48kHz |
| Input Connectors | HDMI | HDMI type A x 4 |
| | AUDIO IN | RCA pin type |
| | HDMI | HDMI type A x 4 |
| Output Connectors | AUDIO OUT | RCA pin type |
| | PHONES | Stereo mini type |
| Input Level | AUDIO IN | –10dBu (Maximum: +8dBu) |
| Input Impedance | AUDIO IN | 15kΩ |
| 0.1 | AUDIO OUT | –10dBu (Maximum: +8dBu) |
| Output Level | PHONES | 72mW + 72mW (32Ω) |
| Output | AUDIO OUT | 1kΩ |
| Impedance | PHONES | 10Ω |
| Formats | | HDMI: Linear PCM, 24 bits, 48 kHz, 2 ch |
| Others | Mixer | 4 ch (Delay : Maximum 500 ms, Audio Follow) |
| Others | Test Tone Generator | |
| OTHERS | | |
| External Connectors | REMOTE | RS-232 DB-9 type (Male) x 1*for Remote Contro |
| | USB MEMORY | USB A type x 1 (USB Memory) |
| Preset Memory | | 16 *Auto Memory Function |

AC Adaptor

328 (W) x 117 (D) x 57 (H) mm


Owner's Manual, AC adaptor, Power cord

31

2.1A

25W

XS-42H MATRIX SWITCHER



Meet. Share. Repeat.

- Switch up to 4 HDMI inputs to 1 or 2 displays
- Content displays automatically with Auto Input Detection
- Run and switch the meeting from a web browser on a tablet, phone or PC (connected to same network)
- Automatic switching of audio along with video
- Arrange meeting presets for recalling common meeting set-ups with the push of a button









No more 'guess the input'

Even when successfully connected to a display, you may not see 'your' screen because the correct input isn't selected. This triggers a cycle of chaos as you scramble for the right input settings, while everyone starts checking their smartphones. The XS-42H's auto input detection solves this problem by automatically switching to a newly connected device, making the transition to a new presenter incredibly smooth while keeping everyone focused on the meeting.



DIY — huddle without the hassle

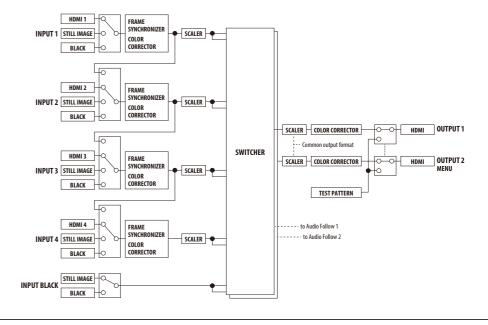
Professionally installed huddle space AV systems aren't cheap — and for smaller companies the cost is often prohibitive. But if you can mount a TV on a wall, then you can install and set up the Roland XS-42H, giving you a huddle space that'll make everyone's lives easier. The XS-42H is small, light and easy to position, and the supplied mounting bracket means it can be located out of sight, but ready for action. You don't even need to physically press the button to change input sources, as the XS-42H can be controlled from a web browser on your computer, tablet or smartphone.

Connect with confidence

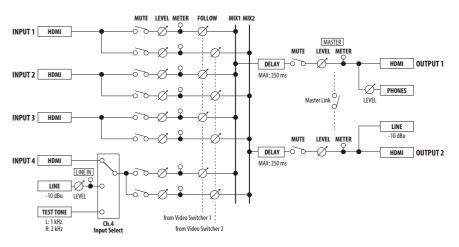
The XS-42H can connect and display a reassuring variety of sources. It achieves this in two ways; EDID and scaling. EDID (or Extended Display Identification Data) tells your PC or tablet the correct resolution to output, so you don't ever need to get involved. Scaling lets you connect, switch and display between a variety of different sources and resolutions – so no matter what's going in, it'll come out fine.

BLOCK DIAGRAM

VIDEO



AUDIO



SPECIFICATIONS XS-42H

| VIDEO | |
|-------------------|--|
| Processing | 4:4:4 (Y/Pb/Pr, RGB)/10 bits, 4:2:2 (Y/Pb/Pr)/10 bits |
| Input Connectors | HDMI: HDMI type A x 4 (HDMI INPUT 14), * HDCP Supported |
| Output Connectors | HDMI: HDMI type A x 2 (HDMI OUTPUT 12), * HDCP Supported |
| Formats | 480/59.94i (*1), 576/50i (*1), 480/59.94p (*1), 576/50p (*1), 720/59.94p, 720/50p, 1080/50.1080/50.i, 1080/59.94p, 1080/50p, 800 x 600/60 (*1), 1024 x 768/60 (*2), 1280 x 720/60 (*2), 1280 x 20/60 (*2), 1360 x 768/60 (*2), 1280 x 1024/60 (*2), 1400 x 1050/60 (*2), 1600 x 1200/60, 1920 x 1080/60, 1920 x 1080/60 RB "Conforms to CEA-861-EVESA DMT Version 1.0 Revision 11 "Frame rate is 59.94 Hz (NTSC) or 50 Hz (PAL). (*1) Input only. (*2) Output refresh rate is 75 Hz when frame rate is set to 50 Hz. |
| Composition | Layer: 1 |
| Transition | Black-insert, Mix, Cut |
| Still Image | Internal Memory: 1 Maximum Size: 1920 x 1200 pixels Format: Windows Bitmap File (.bmp) 24 bit per pixel, uncompressed |
| | |

| AUDIO | |
|-------------------|--|
| Sample Rate | 48 kHz, 24 bits |
| Input Connectors | HDMI: HDMI type A x 4, AUDIO INPUT: RCA pin type |
| Output Connectors | HDMI: HDMI type A x 2, AUDIO OUTPUT: RCA pin type PHONES: Stereo mini type |
| Input Level | AUDIO INPUT: -10 dBu (Maximum: +8 dBu) |
| Input Impedance | AUDIO INPUT: 15 k ohms |
| Output Level | AUDIO OUTPUT: -10 dBu (Maximum : +8 dBu) PHONES: 72 mW + 72 mW (32 ohms) |
| Output Impedance | AUDIO OUTPUT: 1 k ohm PHONES : 10 ohms |
| Formats | HDMI: Linear PCM, 24 bits, 48 kHz, 2 ch |
| Processing | Mixer: 4 ch x 2 (Delay: Maximum 250 ms, Audio Follow) |
| OTHERS | |

| Formats | HDMI: Linear PCM, 24 bits, 48 kHz, 2 ch |
|-----------------------|--|
| Processing | Mixer: 4 ch x 2 (Delay: Maximum 250 ms, Audio Follow) |
| OTHERS | |
| External Connectors | REMOTE RS-232: DB-9 type (Male) x 1 LAN: RJ45 x 1 USB: USB A type x 1 (Use for future expansion) USB MEMORY: USB A type x 1 (Use for USB Memory) |
| Functions | Scene Memory: 10 Test Pattern Generator Test Tone Generator EDID Emulator |
| Power Supply | AC Adaptor |
| Current Draw | 2.1 A |
| Power Consumption | 25 W |
| Operation Temperature | +0 to +40 degrees Celsius, +32 to +104 degrees Fahrenheit |
| Dimensions | 242 (W) x 125 (D) x 44 (H) mm 9-9/16 (W) x 4-15/16 (D) x 1-3/4 (H) inches |
| Weight | 1.2 kg, 2 lbs 11 oz |
| Accessories | Owner's Manual, Leaflet "USING THE UNIT SAFELY", AC adaptor, Power cord, Rubber feet (4 pcs.), Rack mount angle set |
| | |

33

* 0 dBu=0.775 Vrms

Rackmount switcher for live production and fixed installations with PTZ camera control

- 4 SDI inputs (with de-interlacer)
- 2 HDMI inputs (scaled)
- RGB/COMPONENT/COMPOSITE input (scaled)
 shared with HDMI input 6
- 2 SDI outputs Assignable to PGM, PVW, AUX
- 2 HDMI outputs Assignable to PGM, PVW, AUX
- 1 HDMI output (scaled / multi-view) multi-view or scaled output
- TALLY/GPIO
- RS-232 Remote control
- RS-422 PTZ Control (VISCA)
- LAN Remote control and Smart Tally (PTZ Control (VISCA)



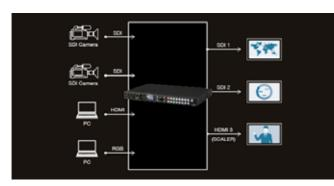






MATRIX mode

Individual video input signals can be output to three different destinations on three buses. This mode is effective for routing signals and is ideal for events and using multiple screens. A black background is displayed when switching feeds.



PGM / PST Mode

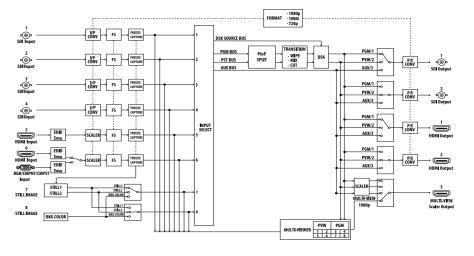
PGM/PST Mode operates as a traditional video switcher complete with video compositions that enable grouping multiple images on one screen. You can create compositions by combining DSK for layering titles and graphics as well PinP inset of video. Compositions can be previewed before sending to Program on the Preview output and can be sent to Program by pressing the TAKE button.

DISSOLVE mode

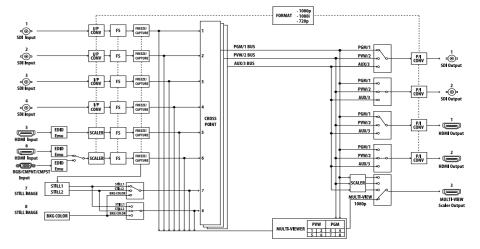
Video switching and composition with cross dissolve to the PGM bus are possible in Dissolve Mode. Dissolve Mode is easily operated from the front panel and is suitable for a system where the user directly operates the main unit in a meeting space or event.

BLOCK DIAGRAM

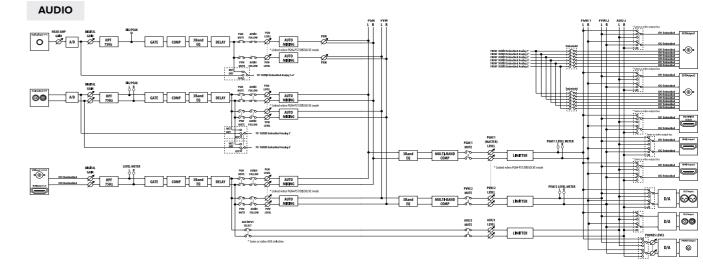
VIDEO



DISSOLVE MODE



MATRIX MODE



FEATURES



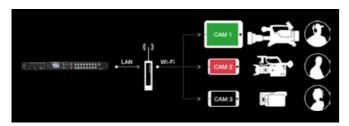
PTZ control

Achieve multiple camera angles for fixed installations by controlling up to six PTZ cameras using VISCA protocol. Save and recall seven position settings for each camera.

XS-62S system program ver 2.5

The Ver.2.5 update supports JVC, Panasonic PTZ and Canon camcorder control, audio effect preset, adds PNG still image format, improves User interface, and more.

Smart Tally



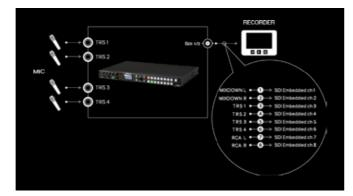
Roland's unique and proprietary wireless tally system uses a wireless LAN router connected to the XS-62S to send tally information to iOS or Android devices on the network.

Remote control

An easy-to-use software application XS-62S RCS for Mac or PC provides setup and control information for the Roland XS-62S through a network port. Copy, store and recall memory (backup) and preset settings. The XS-62S is equipped with an RS-232 and LAN port for control and operation remotely from a touch panel or other programmable interface device.

Discrete multi-channel audio embedding

Assign up to eight analog audio inputs a separate audio embed channel on SDI 1 and 2 outputs to ensure a separate mix pre-effect (dry) or post-effect (wet) for correcting audio problems post live event. This feature is also useful for multi-language events to record the voice-over or language translation on its own audio channel to a separate master.



SPECIFICATIONS XS-62S

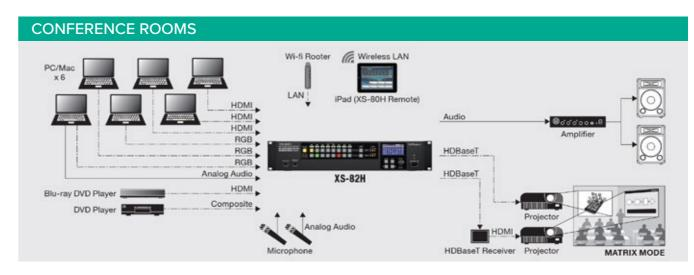
| VIDEO | |
|----------------------------------|---|
| Processing | 4:2:2 (Y/Pb/Pr), 8-bit |
| | SDI IN 14: BNC type x 4 * Conforms to SMPTE 424M (SMPTE 425M-AB), 292M |
| Input Connectors | HDMI IN 56: HDMI type A x 2 * HDCP Supported * Multi-format Supported |
| | RGB/COMPONENT/COMPOSITE IN 6: HD DB-15 type x 1 * Select either HDMI or RGB/COMPONENT or COMPOSITE for the INPUT 6 connector. * Multi-format Supported |
| Output | SDI OUT 12: BNC type x 2 * Conforms to SMPTE 424M (SMPTE 425M-AB), 292M |
| Connectors | HDMI OUT 13: HDMI type A x 3 * HDCP Supported |
| Analog Input Level, Impedance | RGB: 0.7Vp-p, 75ohms (H, V:5VTTL) COMPONENT: 1.0Vp-p, 75ohms(Bi-level sync/Tri-level sync) COMPOSITE: 1.0Vp-p (Y), 0.286Vp-p (C: NTSC), 0.3Vp-p (C: PAL), 75ohms |
| Input formats | SDI IN 14: Conforms to SMPTE 296M, SMPTE 274M, 720/59.94p, 720/50p(SYSTEM FORMAT = 720p) 1080/59.94i, 1080/50i, 1080/59.94p, 1080/50 p (SYSTEM FORMAT = 1080i or 1080p) * The input interlaced video signal is converted to progressive video signal by internal processing * The video signal frame rate can be selected at the SYSTEM menu (59.94 Hz or 50 Hz) |
| | HDMI IN 56, RGB/COMPONENT/COMPOSITE IN 6: 480/59.94i, 576/50i, 480/59.94p, 576/50p, 720/59.94p, 720/50p, 1080/59.94i, 5080/50i, 1080/59.94p, 1080/50p, VGA (640 x 480, 60 Hz), SVGA (800 x 600, 60 Hz), XGA (1024 x 768, 60 Hz), WXGA (1280 x 800, 60 Hz), SXGA (1280 x 1024, 60 Hz), FWXGA (1366 x 768, 60 Hz), SXGA+ (1400 x 1050, 60 Hz), UXGA (1600 x 1200, 60 Hz), WXGA (1920 x 1200, 60 Hz) * The refresh rate is the maximum value of each resolution. * Conforms to VESA DMT Version 1.0 Revision 11. * 1920 x 1200, 60 Hz; Reduced blanking * The input interlaced video signal is converted to progressive video signal by internal processing * The video signal frame rate can be selected at the SYSTEM menu (59.94 Hz or 50 Hz) |
| Still Image | Windows / Mac OS bitmap (.bmp), PNG (It cannot support alpha) * Maximum 1920 x 1080 pixels, 24-bit color, uncompressed * It can be stored up to 2 files in the internal memory |
| Output formats | SDI OUT 12: Conforms to SMPTE 296M, 274M HDMI OUT 12: 720/59.94p, 720/50p (System Format = 720p) 1080/59.94i, 1080/50 i (System Format = 1080i), 1080/59.94p, 1080/50p (System Format = 1080p) *The video signal frame rate can be selected at the SYSTEM menu (59.94 Hz or 50 Hz) |
| | HDMI OUT 3 (MULTI-VIEW): 1080/59.94p, 1080/50.p HDMI OUT 3 (SCALER): 480/59.94p, 576/50p, 720/59.94p, 720/50.p 1080/59.94p, 1080/50p, SVGA (800 × 600, 60 Hz)(*1), XGA (1024 × 768, 60 Hz)(*1), WXGA (1280 × 800, 60 Hz)(*1), SXGA (1280 × 1024, 60 Hz)(*1), FWXGA (1366 × 768, 60 Hz)(*1), SXGA+ (1400 × 1050, 60 Hz)(*1), UXGA (1600 × 1200, 60 Hz), WUXGA (1920 × 1200, 60 Hz) *Select either MULTI-VIEW or SCALER for the HDMI OUT 3 connector *The video signal frame rate can be selected at the SYSTEM menu (59.94 Hz or 50 Hz) *1920 × 1200, 60 Hz: Reduced blanking (*1) Output refresh rate is 75 Hz when frame rate is set to 50Hz |
| Video Effects | Output Mode: PGM-PST, DISSOLVE, MATRIX Transition: CUT, MIX (DISSOLVE/FAM/NAM)("1), WIPE (30 types)("1) Composition: PinP (SQUARE, CIRCLE, HEART, DIAMOND)("1), SPLIT (4 types) ("1), DSK (Luminance Key, Chroma Key)("1) Other: Flip horizontal, Still Image Capture, Still Image Playback, Test pattern output, Input Freeze ("1) These effects depend on Output Mode |

| Audio Processing | Sampling rate: 24 bits/48 kHz |
|--------------------------|---|
| Audio formats | SDI IN: Linear PCM, 24 bits/48 kHz, 2 ch (Conforms to SMPTE 299M) SDI OUT: Linear PCM, 24 bits/48 kHz, 8 ch (Conforms to SMPTE 299M) HDMI IN, HDMI OUT: Linear PCM, 24 bits/48 kHz, 2 ch |
| Input Connectors | SDI IN 1-4: BNC type x 4 HDMI IN 5-6: HDMI Type A x 2 AUDIO IN 1-4: 1/4-inch TRS phone type AUDIO IN 5-6: RCA phono type |
| Output Connectors | SDI OUT 12: BNC type x 2 HDMI OUT 13: HDMI type A x 3 AUDIO OUT: XLR type, RCA phono type PHONES: Stereo 1/4-inch phone type |
| Input Level | AUDIO IN 14; -60+4 dBu (Maximum input level: +22 dBu) AUDIO IN 56: -10 dBu (Maximum input level: +8 dBu) |
| Input Impedance | AUDIO IN 14: 10 k ohms (HEAD AMP GAIN: 0+23 dBu), 5 k ohms (HEAD AMP GAIN: +24+64 dBu) AUDIO IN 56: 15 k ohms |
| Output Level | AUDIO OUT: +4 dBu (XLR type, Maximum input level: +22 dBu), -10 dBu (RCA phono type, Maximum input level: +8 dBu) PHONES: 92 mW + 92 mW (32 ohms) |
| Output Impedance | AUDIO OUT: 600 ohms (XLR type), 1 k ohm (RCA phono type) PHONES: 10 ohms |
| Audio Effects | Auto Mixing, EQ, Delay, Compressor, HPF, Gate, Reverb, Multi-Band Compressor, Limiter |
| OTHERS | |
| Other Connectors | USB MEMORY port (for USB flash drive): USB A type TALLY/GPIO: DB-25 type (Female) RS-232: DB-9 type (Male, for remote control) RS-422: DB-9 type (Female, for VISCA control) CONTROL: RJ45, 100BASE-TX (For remote control) |
| Other Functions | Preset Memory (8 types), Panel Lock Function, EDID Emulator, Smart Tall Remote Camera Control |
| Display | Graphic LCD 128 x 64 dots |
| Power Supply | AC Adaptor |
| Current Draw | 2.6 A |
| Power Consumption | 31.0 W |
| Operating Temp. | +0 to +40 degrees Celsius, +32 to +104 degrees Fahrenheit |
| Dimensions | 481 (W) x 333 (D) x 44 (H) mm, 118-15/16 (W) x 13-1/8 (D) x 1-3/4 (H) inches |
| Weight (excl. AC adapt.) | 3.6 kg, 7 lbs 15 oz |
| Accessories | Owner's Manual, AC adaptor, Power cord, Rubber Foot x 4 |

(0dBu=0,775Vrms)

MULTI-FORMAT AV MATRIX SWITCHING

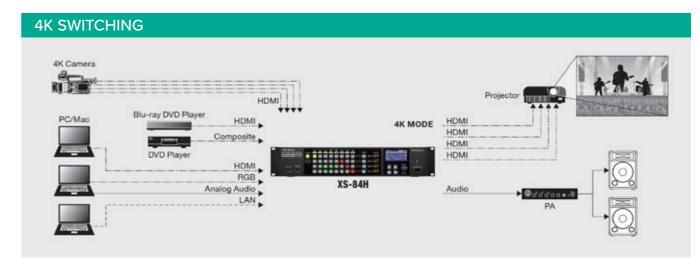
XS-Series



The XS series can perform switching for up to eight computers and video devices. Systems comprising mixed digital and analog sources can be configured. In addition to audio from the HDMI input, eight analog audio sources can be mixed. With built-in audio following video function, PEQ and Compressor, you don't need an additional audio mixer.



The XS series is equipped with a processor that enables compositing functions. The Multi Mode allows compositing video signals from cameras and computers, which is convenient for recording e-learning content as well as switching HDCP-protected HDMI signals from computers or Blu-ray players. Still images can be saved in internal memory which makes it possible to display a school logo while in standby, even with no inputs connected.




The XS-84H is capable of switching four video lines as a group, which enables configuration of a 4K system. Switching a mixture of video feeds that includes 4K, HD, SD and XGA, as well as other computer video formats is also possible.

36 | 37

XS-84H/83H/82H

MULTI-FORMAT MATRIX SWITCHERS



All-in-one matrix switchers with multi-screen output and compositing functions

- Support for maximum resolution of WUXGA and 1080p. 8 digital inputs and 8 analog inputs. 2, 3 or 4 outputs according to the application
- Supports HDMI/HD component/RGB/composite/S-video and audio inputs
- 4 built–in scalers and video processor enable split-picture and compositing functions
- 16ch stereo digital audio mixer with 8 HDMI inputs and
- Remote control of an external device via HDBaseT
- Bezel compensation function that improves the precision of displaying one picture across multiple screens
- Remote Control via the dedicated computer software XS-80H RCS and iPad application XS-80H Remote













PC remote control software





By connecting the XS series to a computer via a LAN cable or through RS-232C, you can use the dedicated software XS-80H RCS to remotely control the unit. You can also make all the settings off-line and later upload to the unit via USB flash drive

Wireless control from an iPad



Using a wireless USB adapter or connecting a Wi-Fi router to the LAN port lets you operate the unit remotely from an iPad insalled with the XS-80H Remote application.

HDMI/HDBaseT outputs

The XS series includes both HDMI and HDBaseT outputs. When using a LAN cable, up to WUXGA/1080p video signal, digital audio signal and RS-232 command can be transmitted over 100 meters

Output mode

MATRIX MODE





SPAN MODE

ROTATION MODE





MULTI MODE (4 WINDOWS)



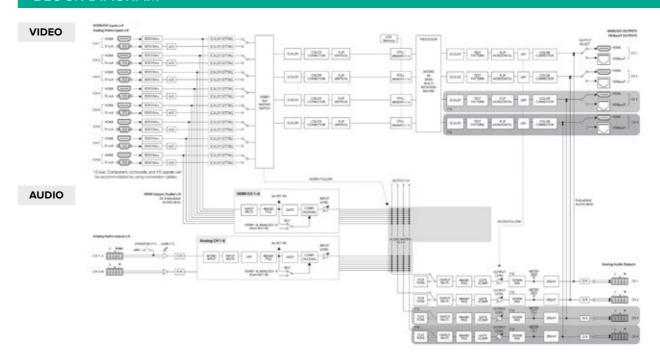




QUAD MODE

lavout

BLOCK DIAGRAM



SPECIFICATIONS XS-84H/83H/82H

| Processing | 4:4:4 (Y/Pb/Pr), 10-bit |
|------------------------------|--|
| Input Connectors | HDMI: Type A (19 pins) x 8 (INPUT 1–8) * HDCP Supported RGB/Component/Composite/S-Video: HD DB-15 type x 8 (INPUT 1–8) |
| Output Connectors | <xs-82h> HDMI: Type A (19 pins) x 2 (OUTPUT 1-2) HDBase: RJ-45 x 2 (OUTPUT 1-2)* HDCP Supported <xs-83h>HDMI: Type A (19 pins) x 3 (OUTPUT 1-3) HDBaseT: RJ-45 x 3 (OUTPUT 1-3)* HDCP Supported <xs-84h>HDMI: Type A (19 pins) x 4 (OUTPUT 1-4) HDBaseT: RJ-45 x 4 (OUTPUT 1-4)* HDCP Supported</xs-84h></xs-83h></xs-82h> |
| Input Level and Impedance | <rgb component=""> Signal Level: 1.0 Vp-p (Luminance), 0.7Vp-p (Chroma), Impedance: 75 ohms <composite s-video=""> Signal Level: 1.0 Vp-p (Luminance), 0.286 Vp-p (Chroma, NTSC), 0.3 Vp-p (Chroma, PAL), Impedance: 75 ohms</composite></rgb> |
| Input Formats | HDMI: up to 1080p/59.94, up to 1920 x 1200/60 Component: up to 1080p/59.94 RGB: up to 1920 x 1200/60 * Reduced Blanking Composite: 480/59.94, 576i/50 S-Video: 480/59.94, 576i/50 Still Image: Windows Bitmap File (bmp) * Maximum 1920 x 1200 pixels, 24-bit per pixel, uncompressed. It can be stored up to 4 files in the internal memory. |
| Output Formats | HDMI: up to 1080p/59.94, up to 1920 × 1200/60 HDBaseT: up to 1080p/59.94, up to 1920 × 1200/60 |
| Video Effects | Transition: Quasi-seamless switching, Seamless switching (Dissolve mode, PGM/PST mode) Mode: Matrix, Multi (Up to 4 Windows), Span, Left and right 90 degrees rotation, 4K, Dissolve (2 types), PGM/PST (3 types) Others: Flip vertically, Flip horizontally, Output fade, Test pattern output (Colorbar, Hatch, etc) |

* In the interest of product improvement, the specifications and/or appearance of this unit

| AUDIO | |
|---|--|
| Processing | Sampling Rate: 24 bits/48 kHz, 8ch |
| Input Connectors | Digital: HDMI Type A (19 pins) x 8, Analog: 5-pin euroblock type x 8 |
| Output Connectors | <xs-82h> Digital: HDMI Type A (19 pins) x 2 Analog: 5-pin euroblock type x 2 <xs-83h> Digital: HDMI Type A (19 pins) x 3 Analog: 5-pin euroblock type x 3 <xs-84h> Digital: HDMI Type A (19 pins) x 4 Analog: 5-pin euroblock type x 4</xs-84h></xs-83h></xs-82h> |
| Input Level and Impedance | <ch1-2> Signal Level: -60 to +4 dBu (Maximum: +22 dBu) Impedance: Gain 0 to 23 = 10 k ohms, Gain 24 to 60 = 5 k ohms <ch3-8> Signal Level: +4 dB (Maximum: +22 dBu) Impedance: 8.5 k ohms</ch3-8></ch1-2> |
| Input Level and Impedance | <ch1-4> Signal Level: +4 dBu (Maximum: +22 dBu) Impedance: 600 ohms</ch1-4> |
| Audio Formats | HDMI: Linear PCM, 24 bit, 48 kHz, 8 ch |
| Audio Effects | 16 stereo inputs and 4 outputs digital audio mixer Input: High-pass filter, Mono, 4-band parametric equalizer, Compressor/Ducking, Gate Output: 4-band parametric equalizer, Compressor/Gate, Down mix, Lip-sync Delay (1 msec units, max 170 msec) Others: Test tone output, Synchronized/unsynchronized audio and video function |
| OTHER JACKS | |
| RS-232C | 9 pins D-sub type x 1 |
| LAN | RJ-45 x 1 |
| USB | A type x 2 (for USB memories, for WNA1100-RL/ONKYO UWF-1) |
| OTHERS | |
| Display | Graphic LCD 128 x 64 dots |
| Power Supply | AC 117 V, AC 220 V, AC 230 V, AC 240 V (50/60 Hz) |
| Power Consumption | XS-82H: 55 W/0.5 A (117 V), 55 W/0.4 A (220 V, 230 V, 240 V) XS-83H: 60 W/0.6 A (117 V), 60 W/0.4 A (220 V, 230 V, 240 V) XS-84H: 70 W/0.6 A (117 V), 70 W/0.5 A (220 V, 230 V, 240 V) |
| Operating Temperature | Operation Temperature: +0 to +40 degrees Celsius +32 to +104 degrees Fahrenheit Storage Temperature: -20 to +80 degrees Celsius -4 to 176 degrees Fahrenheit |
| Operation Humidity/ Storage Humidity | 20% to 90% (non-condensing) |
| Dimensions | 481 (W) x 353 (D) x 88 (H) mm 18-15/16 (W) x 13-15/16 (D) x 3-1/2 (H) inches * EIA-2U rack mountable |
| Weight | 6.0 kg, 13 lbs 4 oz |
| Accessories | Power Cord, Euroblock Plug x 12, Rubber Foot x 5, Owner's Manual |

39

VP-42H VIDEO PROCESSOR



Everything you need, on a single screen

- Combine up to four HDMI video sources on to a single output
- Connect and switch multiple resolutions simultaneously
- Motion Scene Switching for fluid transitions between complex screen sets
- Simple set-up and remote switching with browser-based network control
- Audio management and connection to external audio devices
- Keyer function for overlays and advanced compositions









Maximum effect, minimum effort

The VP-42H goes way beyond typical switchers. You can instantly switch between 'scenes' containing preset arrangements of layered sources in customizable inset windows. The VP-42H smoothly transitions between current and next scenes by automatically moving and resizing the windows to their new positions. And highly impressive scene changes that used to take hours to program now happen at the touch of a button.

Simple, solid switching

Not all events require creative display and advanced scene transition capabilities. For simpler scenarios, the VP-42H functions as a true cross-dissolve seamless switcher, with a keyer to create overlays and the ability to display still images via USB drive — perfect for logos and safety slides.

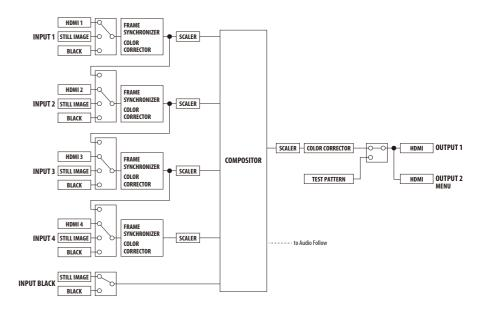
Flexible audio capability

The Roland VP-42H includes stereo RCA outputs for de-embedding audio from connected HDMI sources and outputting it to other devices such as speakers and mixers. Levels for each source can be set by the internal audio mixer, and if the VP-42H is being used as a compositor for recording or streaming, the audio from an external mixer or other sources can be connected to the RCA inputs and embedded into the HDMI output signal.

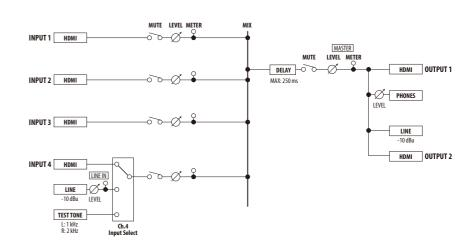


BLOCK DIAGRAM

VIDEO



AUDIO



SPECIFICATIONS VP-42H

| VIDEO | |
|-------------------|--|
| Processing | 4:4:4 (Y/Pb/Pr, RGB)/10 bits, 4:2:2 (Y/Pb/Pr)/10 bits |
| Input Connectors | HDMI: HDMI type A x 4 (HDMI INPUT 14), * HDCP Supported |
| Output Connectors | HDMI: HDMI type A x 2 (HDMI OUTPUT 12), * HDCP Supported |
| Formats | 480/59.94i (*1), 576/50i (*1), 480/59.94p (*1), 576/50p (*1), 720/59.94p, 720/50p, 1080/59.94i, 1080/50, 1080/59.94p, 1080/50, 900 x 600/60 (*1), 1024 x 768/60 (*2), 1280 x 720/60 (*2), 1280 x 800/60 (*2), 1366 x 768/60 (*2), 1280 x 1024/60 (*2), 1400 x 1050/60 (*2), 1600 x 1200/60, 1920 x 1080/60, 1920 x 1200/60 RB "Conforms to CEA-861-E,VESA DMT Version 1.0 Revision 11 "Frame rate is 59.94 Hz (NTSC) or 50 Hz (PAL). (*1) Input only. (*2) Output refresh rate is 75 Hz when frame rate is set to 50 Hz. |
| Composition | Layer: 4 (Picture in Picture x 4) *Layer 1 is Picture in Picture with Keyer. |
| Transition | Black-insert, Mix, Cut, Motion |
| Still Image | Internal Memory: 1 Maximum Size: 1920 x 1200 pixels Format: Windows Bitmap File (.bmp) 24 bit per pixel, uncompressed |

| AUDIO | |
|-------------------|---|
| Sample Rate | 48 kHz, 24 bits |
| Input Connectors | HDMI: HDMI type A x 4, AUDIO INPUT: RCA pin type |
| Output Connectors | HDMI: HDMI type A \times 2 *2 Output is the same audio. AUDIO OUTPUT: RCA pin type PHONES: Stereo mini type |
| Input Level | AUDIO INPUT: -10 dBu (Maximum: +8 dBu) |
| Input Impedance | AUDIO INPUT: 15 k ohms |
| Output Level | AUDIO OUTPUT: -10 dBu (Maximum : +8 dBu) PHONES: 72 mW + 72 mW (32 ohms) |
| Output Impedance | AUDIO OUTPUT: 1 k ohm PHONES : 10 ohms |
| Formats | HDMI: Linear PCM, 24 bits, 48 kHz, 2 ch |
| Processing | Mixer: 4 ch (Delay: Maximum 250 ms) |

| Processing | Mixer: 4 ch (Delay: Maximum 250 ms) |
|-----------------------|---|
| OTHERS | |
| External Connectors | REMOTE RS-232: DB-9 type (Male) x 1 LAN: RJ45 x 1 USB: USB A type x 1 (Use for future expansion) *USB MEMORY: USB A type x 1 (Use for USB Memory) |
| Functions | Scene Memory: 10 Test Pattern Generator Test Tone Generator EDID Emulator |
| Power Supply | AC Adaptor |
| Current Draw | 2.1 A |
| Power Consumption | 25 W |
| Operation Temperature | +0 to +40 degrees Celsius, +32 to +104 degrees Fahrenheit |
| Dimensions | 242 (W) x 125 (D) x 44 (H) mm 9-9/16 (W) x 4-15/16 (D) x 1-3/4 (H) inches |
| Weight | 1.2 kg, 2 lbs 11 oz |
| Accessories | Owner's Manual, Leaflet "USING THE UNIT SAFELY", AC adaptor, Power cord, Rubber feet (4 pcs.), Rack mount angle set |

41

* 0 dBu=0.775 Vrms

VC-1-DL


FS DELAY





VC-1-SH

SDI TO HDMI






Conversion of video and audio signals from SDI input to HDMI output

- SDI to HDMI conversion
- Lossless image conversion
- 3G (Level A and B)/HD/SD SDI
- HDCP support
- Selectable channel for Embedded/De-embedded audio

BLOCK DIAGRAM Analog/AES3 L-AUDIO IN-R

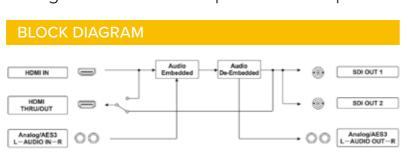
VC-1-HS

HDMI TO SDI



Conversion of video and audio signals from HDMI input to SDI output

- HDMI to SDI conversion
- Lossless image conversion
- 3G (Level A and B)/HD/SD SDI
- HDCP support
- Selectable channel for Embedded/De-embedded audio
- * Up/Down/Cross, Frame rate, I/P, and Aspect ratio conversion are not supported



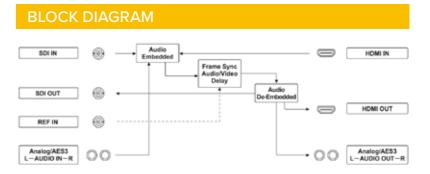
INPUT **HDMI** INPUT SDI OUTPUT HDMI OUTPUT FS Delay INTPUT AUDIO OUTPUT **AUDIO INPUT** DC IN USB **PORT** MODE DIP SW

Bi-directional conversion of video and audio signals from HDMI to SDI or SDI to HDMI with frame sync and delay

- HDMI to SDI/SDI to HDMI conversion
- Lossless image conversion
- 3G (Level A and B)/HD/SD SDI
- HDCP support
- Selectable Channel for Embedded/De-embedded Audio
- Audio/Video Delay up to 9 fields (4.5 frames)

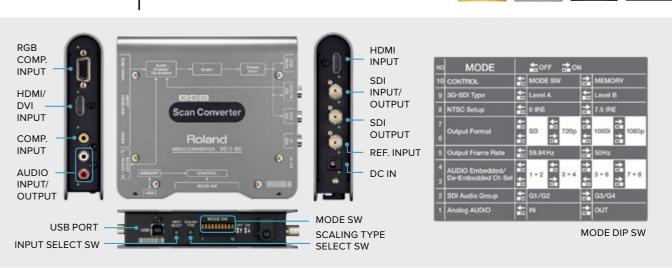
 * Up/Down/Cross, Frame rate, I/P, and Aspect ratio conversion are not supported.

* When frame synchronizer is working, CH 3-8 of HDMI and CH 3-16 of SDI audio output are not available



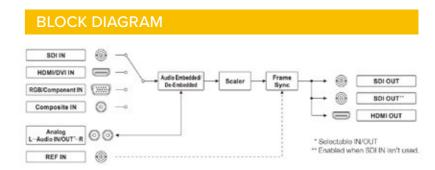
VC-1-SC

SCAN CONVERTER



Up/down/cross scan converter to SDI/HDMI with frame sync

- 3G (Level A and B)/HD/SD SDI In/Out
- HDMI In/Out
- RGB/Component In
- Composite In
- **HDCP** support
- Built-in Frame Synchronizer and Scaler
- Up/Down/Cross, Frame Rate*, I/P, and Aspect Ratio conversion
- Audio embedding or De-embedding
- VC-1 RCS, dedicated PC/Mac Software App

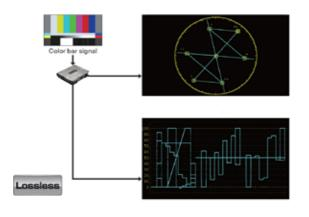


^{*} Up/Down/Cross, Frame rate, I/P, and Aspect ratio conversion are not supported

FEATURES VC-1 SERIES

Uncompromising commitment to picture quality

The VC-1 series faithfully converts the original source with no change in color or brightness. It supports super-blacks and super-whites, and converts video from cameras and other source devices maintaining all aspects of the original source.



Support for workflow combining audio and video

Audio embedding and de-embedding features are provided (channel-selectable) ithe VC-1 Series. The audio embedding feature lets you place audio signals from a different source into the video output. For example, when converting an SDI signal to HDMI, you can use the audio embedding feature to output high-quality audio from any of the SDI audio channels. Digital (AES/EBU) input and output are also supported, letting you exchange sound between professional audio equipment with no degradaton in signal. Analog input and output is supported to monitor and input audio to/from a wide variety of equipment such as an audio console.

Support for HDCP HDMI signals


The VC-1 series is compliant with HDCP. For example, the VC-1-DL can take HDCP-applied HDMI input signals, apply frame synchronization or delay, and produce HDCP-applied HDMI output. This allows the VC-1 series to be used in any HDCP-based system with no worries.

* HDCP-applied HDMI signals cannot be converted to SDI and recorded to HDMI recorders and editors.



Faithful reproduction of video characteristics

The VC-1 series reproduces the video characteristics of the original source with no interlace artefacts, pixel shifting, or other conversion problems or signal errors. Jitter and return loss are at absolute minimal levels.



Support for 1080p 3G-SDI




Video signals beyond 1080i can be input and output. The VC-1 series supports both level A and level B 3G-SDI, letting you connect a wide variety of 3G-SDI equipment. 1080i, 720p, and SD signals are automatically accommodated on connection.



On-board reclocker

The VC-1 series features an on-board reclocker to compensate for attenuation of SDI signals carried over long distances. This makes it possible to receive camera-relay video while maintaining a high image quality.



Signal before reclocking

Reduction of jitter

Easy configuration with DIP switches or dedicated PC/Mac software app



DIP switches make it simple to accommodate on-site adjustments. Change the conversion direction or other settings by simply sliding a DIP switch on the side of the unit. Delay Dials (VC-1-DL only) set the amount of delay for video and audio. Set the amount of delay independently for video and audio in a range of 0 to 9 fields (0 to 4.5 frames). Connection to a computer via USB cable unlocks even greater versatility with advanced settings including a memory location to lock in a favorite configuration. Control and configure multiple VC-1 units at the same time using a USB hub.

VC-1 RCS

Delay Dials (VC-1-DL only) and DIP switches on side panel

ACCESSORIES

HT-TX01

HDBaseT TRANSMITTER

HT-RX01

HDBaseT RECEIVER





HDBaseT-compatible transmitter/receiver for transmitting HDMI signals up to 100 meters over an ethernet cable

- Converts HDMI input to HDBaseT signals
- Maximum 1080/60p and WUXGA support for HDMI
- HDCP-compliant
- Capable of RS-232C transmission

- Converts HDBaseT signals to HDMI output
- Maximum 1080/60p and WUXGA support for HDMI
- HDCP-compliant
- Capable of RS-232C transmission

SPECIFICATIONS HT-TX01/HT-RX01

| Input Formats | 800 × 600, 1024 × 768, 1280 × 1024, 1366 × 768, 1920 × 1200, 480i, 720p, 1080i, 1080p |
|--------------------------|--|
| Audio Formats | The maximum is PCM 8ch, Dolby Digital, True HD DTS-HD Master Audio |
| Input Connectors | <ht-tx01> HDMI x 1: Type A 19 pins, <ht-rx01> RJ45 x 1</ht-rx01></ht-tx01> |
| Output Connectors | <ht-tx01> RJ45 x 1, <ht-rx01> HDMI x 1: Type A 19 pins</ht-rx01></ht-tx01> |
| Other Connectors | RS-232 x1 |
| Transmission Distance | The maximum is 100 m (328 ft) * The available distance depends on the quality of the LAN cable. Optical MADI IN/OUT (SC duplex type) |

| Operating Temperature | 0 to 40 degrees C, 32 to 104 degrees F |
|-----------------------|--|
| Operation Humidity | 10 to 85 % (no condensation) |
| Storage Temperature | -20 to 60 degrees C, -4 to 140 degrees F |
| Storage Humidity | 10 to 85 % (no condensation) |
| Power Supply | AC Adaptor |
| Current Draw | 2 A |
| Dimensions | 81 (W) x 93 (D) x 24 (H) mm, 3-3/16 (W) x 3-11/16 (D) x 1 (H) inches |
| Weight | 300 g, 11 oz |
| | |

* In the interest of product improvement, the specifications

CB-BV1

CARRYING BAG



The perfect accessory for your Roland V-1HD or V-1SDI Video Switcher

- For Roland V-1HD or V-1SDI Video Switcher
- Durable exterior materials

- Fleece interior and foam padding
- Interior/exterior: black 600D polyester and ripstop nylon


45

ACCESSORIES

RRC-3 SDI

BLACK SERIES SDI CABLE RRC-3 HDMI

BLACK SERIES HDMI CABLE





Cables designed to transmit high-speed digital signals precisely

SDI cable, 1 m length. Also available in 2 m (RCC-6-SDI), 3 m (RCC-10-SDI), 5 m (RCC-16-SDI), 7.5 m (RCC-25-SDI), 15 m (RCC-50-SDI), 30 m (RCC-100-SDI), and 60 m (RCC-200-SDI) lengths

HDMI 2.0 cable, 1 m length. Also available in 2 m (RCC-6-HDMI), 3 m (RCC-10-HDMI), 5 m (RCC-16-HDMI), and 7.5 m (RCC-25-HDMI) lengths

RRC-SP SERIES

BLACK SERIES ROAD CASE





RRC-8SP / RRC-6SP / RRC-4SP / RRC-2SP

- Eight/six/four/two-space rackmount road cases
- Heavy-duty grade recessed hardware
- Tongue and groove aluminum valances
- Premium 3/8-inch plywood with rugged black vinyl laminate

RRC-V1200

BLACK SERIES ROAD CASE





Heavy-duty combo rack for the Roland V-1200H and V-1200HDR

- Heavy-duty grade recessed hardware
- Tongue and groove aluminum valances
- High-density foam lining
- Premium 3/8-inch plywood with rugged black vinyl laminate

INDEX

| | С | |
|---------------|------------------------------|----|
| CB-BV1 | Carrying Bag | 45 |
| | Н | |
| HT-RX01 | HDBaseT Receiver | 45 |
| HT-TX01 | HDBaseT Transmitter | 45 |
| | R | |
| RRC-3 SERIES | Black Series SDI/HDMI Cables | 46 |
| RRC-SP SERIES | Black Series Road Case | 46 |
| RRC-V1200 | Black Series Road Case | 46 |
| | V | |
| V-02HD | Multi-Format Video Mixer | 8 |
| V-1HD | HD Video Switcher | 10 |
| V-1200HD | Multi-Format Video Switcher | 18 |
| V-1SDI | 3G-SDI Video Switcher | 11 |
| V-40HD | Multi-Format Video Switcher | 21 |
| V-60HD | HD Video Switcher | 12 |
| | | |

| V-600UHD | 4K Multi-Format Video Switcher | 4 |
|----------------|--------------------------------|----|
| V-800HD MK II | Multi-Format Video Switcher | 16 |
| VC-1 SH | SDI to HDMI Video Converter | 42 |
| VC-1 HS | HDMI to SDI Video Converter | 42 |
| VC-1 DL | FS Delay | 43 |
| VC-1 SC | Scan Converter | 43 |
| VP-42H | Video Processor | 40 |
| VR-1HD | AV Streaming Mixer | 22 |
| VR-4HD | HD AV Mixer | 24 |
| VR-50HD MK II | Multi-Format AV Mlxer | 26 |
| | X | |
| XS-1HD | Multi-Format Matrix Switcher | 30 |
| XS-42H | Matrix Switcher | 32 |
| XS-62S | HD Video Switcher | 34 |
| XS-82H/83H/84H | Multi-Format Matrix Switchers | 38 |
| | | |

WEBSITE

proav.roland.com



- Product Information
- Installation Cases
- Promotional Videos



Roland is either registered trademark or trademark of Roland Corporation in the United States and/or other countries. Company names and product names appearing in this document are registered trademarks or trademarks of their respective owners. It is forbidden by law to make an audio recording, video recording, copy or revision of a third party's copyrighted work (musical work, video work, broadcast, live performance, or other work), whether in whole or in part, and distribute, sell, lease, perform, or broadcast it without the permission of the copyright owner. Do not use this product for purposes that could infringe on a copyright held by a third party. We assume no responsibility whatsoever with regard to any infringements of third-party copyrights

Copyright 2019 Roland Corporation. All right reserved.

arising through your use of this product. All specification and appearances are subject to change without notice.